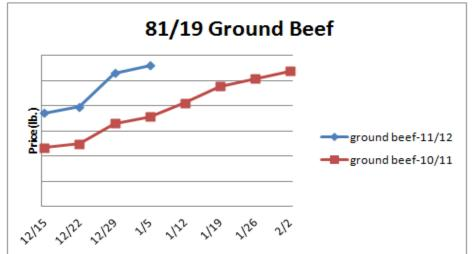
Beef, Veal and Lamb Report

Beef, Veal & Lamb- Beef production last week was 6.5% smaller than the prior year. Beef packer margins have modestly improved during the holidays. Further, models are suggesting that near slaughter ready cattle supplies should be adequate into Feb. These factors could be supportive of near term beef production. Still, the USDA is forecasting beef output in Q1 to be down 3.3% compared to '11. Beef end cut products such as briskets, chucks and rounds tend to move up in Jan but this year's gains could be less intense than last winter. History suggests these markets could peak next month.



| I | Market Trend | Supplies | Price vs. Last Year |
|---|--------------|----------|---------------------|
| Live Cattle (Steer) | Decreasing | Good | Higher |
| Ground Beef 81/19 | Increasing | Good | Higher |
| Ground Chuck | Decreasing | Good | Higher |
| 109 Export Rib (choice) | Decreasing | Good | Higher |
| 109 Export Rib (criotee) | Increasing | Good | Higher |
| 112a Ribeye (choice) | Decreasing | Good | Higher |
| 112a Ribeye (prime) | Increasing | Good | Higher |
| 116 Chuck (choice) | Increasing | Good | Higher |
| 120 Brisket (choice) | Decreasing | Good | Higher |
| 121c Outside Skirt (ch/sel.) | Increasing | Good | Higher |
| 167a Knckle, Trimmed (choice) | Increasing | Good | Higher |
| 168 Inside Round (choice) | Decreasing | Good | Higher |
| 174 Short Loin (choice 0x1) | Decreasing | Good | Higher |
| 174 Short Loin (choice 0x1) 174 Short Loin (prime 2x3) | Increasing | Good | Higher |
| 180 1x1 Strip (choice) | Increasing | Good | Higher |
| 180 1x1 Strip (prime) | Decreasing | Good | Higher |
| 180 0x1 Strip (choice) | Increasing | Good | Higher |
| 184 Top Butt, boneless (choice) | Decreasing | Good | Higher |
| 184 Top Butt, boneless (choice) | Decreasing | Good | Higher |
| 185a Sirloin Flap (choice) | Decreasing | Good | Higher |
| 185c Loin, Tri-Tip (choice) | Decreasing | Good | Higher |
| 189a Tender (select, 5 lb & up) | Increasing | Good | Higher |
| 189a Tender (choice, 5 lb & up) | Decreasing | Good | Higher |
| 189a Tender (prime, heavy) | Increasing | Good | Higher |
| 193 Flank Steak (choice) | Decreasing | Good | Higher |
| 50% Trimmings | Increasing | Good | Higher |
| 65% Trimmings | Increasing | Good | Higher |
| 75% Trimmings | Increasing | Good | Higher |
| 85% Trimmings | Increasing | Good | Higher |
| 90% Trimmings | Increasing | Good | Higher |
| 90% Imported Beef (frozen) | Increasing | Good | Higher |
| Veal Rack (Hotel 7 rib) | Steady | Good | Higher |
| The Mack (110101 / 110) | Bicauy | 0000 | inglici |

Market Report provided by American Restaurant Associationwww.AmericanRestaurantAssociation.com- 888-423-4411

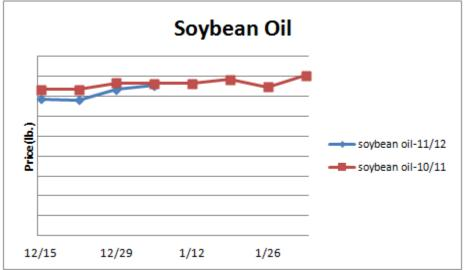
| Veal | Ton | Round | (can | off) |
|------|-----|-------|------|------|
| v ca | TOP | Kounu | (cap | UII) |

Good

Higher

Oil and Grains Report

Oil & Grains- Dry conditions in South America are impacting their corn crop. Brazil and Argentina account for about 25% of world corn exports. The grain markets are firm.

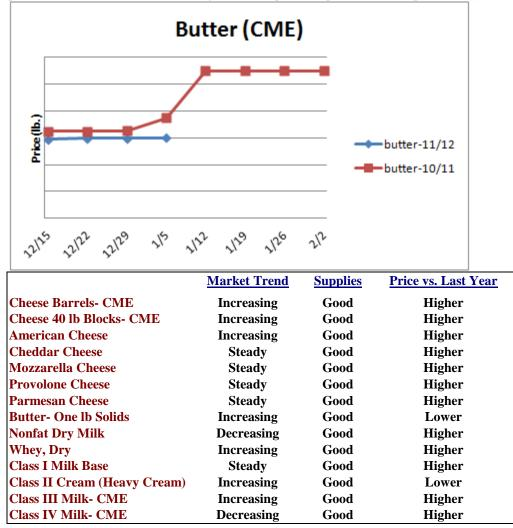


Steady

| | Market Trend | Supplies | Price vs. Last Year |
|----------------------------|--------------|-----------------|---------------------|
| Soybeans | Increasing | Good | Lower |
| Crude Soybean Oil | Increasing | Good | Higher |
| Soymeal | Increasing | Good | Lower |
| Corn | Increasing | Good | Higher |
| Crude Corn Oil | Decreasing | Good | Lower |
| Distillers Grain, Dry | Steady | Good | Higher |
| Crude Palm Oil | Increasing | Good | Lower |
| Hard Red Winter Wheat | Increasing | Good | Lower |
| Dark Northern Spring Wheat | Decreasing | Good | Lower |
| High Fructose Corn Syrup | Increasing | Good | Higher |
| Durum Wheat | Increasing | Good | Higher |

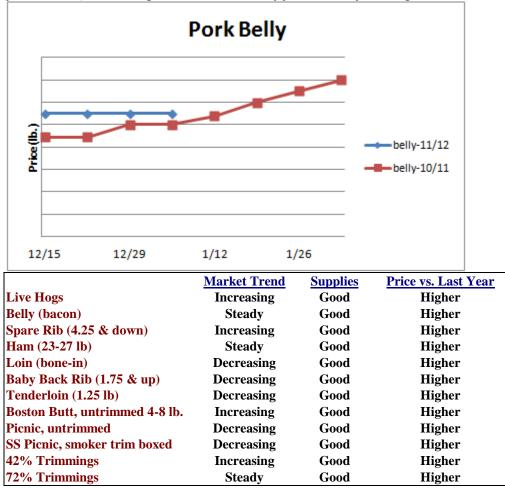
Dairy Report

Dairy- Nov 30th American cheese stocks were down 6.2% versus '11 marking the 2nd largest monthly drawdown for Nov since '88. US butter inventories in Nov were up 36% compared to last year but were the 2nd smallest for any Nov since '05. History suggests that the US cheese and US butter markets may be forming a bottom. But, if major dairy exporters' currencies depreciate versus the US dollar further downside price risk could develop for the US dairy product markets. The USDA is estimating US milk output to be up 1.2% in '12 compared to last year.



Pork Report

Pork- The Dec 1st US hog and pig inventory was 1.6% larger than the prior year. The swine breeding herd decreased by 3,000 head from Sep 1st to Dec 1st. This was only the 2nd time in 11 years that a reduction of the breeding herd was recorded in that time frame. This may signal tempered pork output gains in '12. The USDA is forecasting pork production in Q1 to be 1.1% greater than '11. Pork belly prices moved up an average of 7% in 4 of the last 5 Januarys.



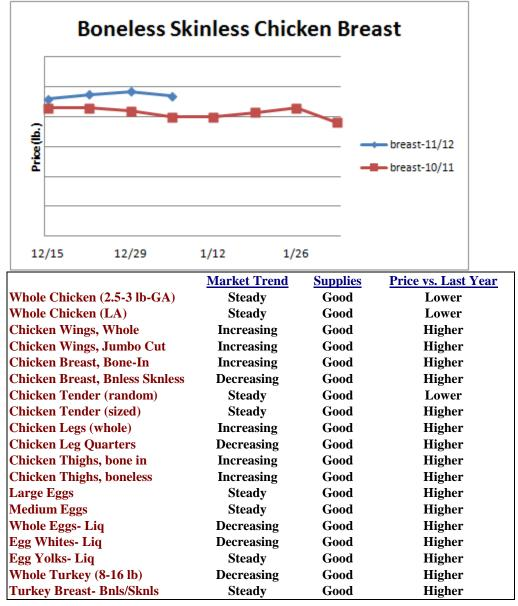
Canned Tomato Report

Tomato Products, Canned- Tomato canners are negotiating their raw product needs for the '12 harvest with costs comparable to '11. Canned tomato prices are steady.

| | Market Trend | Supplies | Price vs. Last Year |
|-----------------------|--------------|-----------------|---------------------|
| Whole Peeled Standard | Steady | Good | Higher |
| Diced, Fancy | Steady | Good | Higher |
| Ketchup, 33% | Steady | Good | Higher |
| Tomato Paste- Ind. | Steady | Good | Higher |

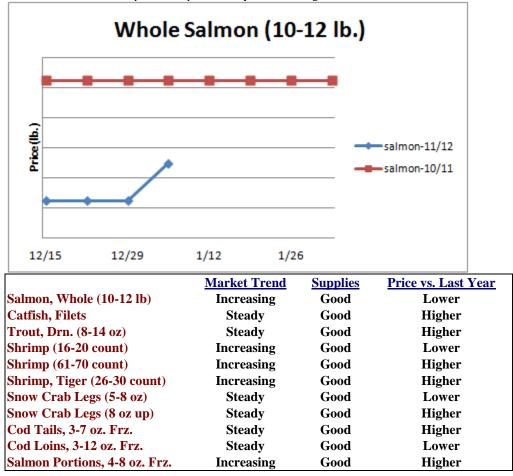
Poultry Report

Poultry- The broiler type chick hatch in Nov was 5% lower than last year suggesting that chicken production may continue to trend below '11 levels this month. Pullet placements during Nov were down 9% versus '11. This could translate to the breeding flock falling below year ago levels this spring and possibly dropping by 3% this summer. This is a sign that chicken output declines may persist this year. Last week, the ARA weekly chicken index closed 17% above its 5 year average for the date. Wing prices are currently trending 28% above their 5 year average for this time of the year. Chicken leg quarter and breast prices are elevated compared to prior winters as well. Higher chicken breast prices are likely in Feb.



Seafood Report

Seafood- Chile, a major salmon exporter, has grown their salmon production from reduced rates caused by disease issues in '09. Chilean output is due to build modestly in '12. If this is accompanied with a higher US dollar valuation, lower salmon prices could develop this year. The snow crab markets are relatively steady. The Alaskan Bering Sea snow crab harvest is anticipated to expand notably in the coming weeks.



Bean, Rice, Coffee and Sugar Report

| | Market Trend | Supplies | Price vs. Last Year |
|------------------|---------------------|-----------------|---------------------|
| Pinto Beans | Steady | Good | Higher |
| Black Beans | Steady | Good | Higher |
| Rice, Long Grain | Steady | Good | Lower |
| Coffee Beans | Increasing | Good | Lower |
| Sugar | Decreasing | Good | Lower |
| Honey | Steady | Good | Higher |

Paper Product Report

| Wood Pulp (paper) | Market Trend | Supplies | Price vs. Last Year |
|---------------------------------------|--------------|-----------------|---------------------|
| NBSK- Paper napkin | Increasing | Good | Lower |
| 42 lb. Linerboard-corrugated box | Increasing | Good | Lower |
| Plastic Resins (plastic, foam) | | | |
| PS-CHH-utensils, cups, to-go cont. | Steady | Good | Higher |
| PP-HIGP- heavy grade utensils | Steady | Good | Higher |
| PE-LLD- can liners, film, bags | Steady | Good | Same |

Retail Price Change from Prior Month

| | Nov-11 | Oct-11 | Sep-11 |
|-----------------------------|------------|------------|------------|
| Beef and Veal | Increasing | Increasing | Increasing |
| Dairy | Decreasing | Increasing | Increasing |
| Pork | Decreasing | Decreasing | Increasing |
| Chicken | Decreasing | Increasing | Increasing |
| Fresh Fish and Seafood | Increasing | Decreasing | Increasing |
| Fresh Fruits and Vegetables | Decreasing | Decreasing | Increasing |

Processed Fruits and Vegetables Report

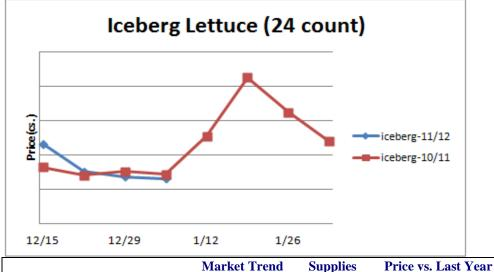
Processed Fruits and Vegetables- Nov 1st frozen cut corn (18%) and green pea (11%) stocks were less than '11. Processed vegetable prices may move modestly higher this year.

| Canned 6/10 | Market Trend | Supplies | Price vs. Last Year |
|------------------------------|--------------|-----------------|---------------------|
| Corn, Fancy Whole Kernel | Steady | Good | Higher |
| Green Beans, Fancy 4 sv | Steady | Good | Higher |
| Green Peas, Fancy 4 sv/blend | Steady | Good | Higher |
| Frozen | | | |
| Corn, Cob 96 count | Steady | Good | Higher |
| Corn, Kernel 12/2.5 lb. | Steady | Good | Same |
| Green Beans, Cut 12/2 lb. | Steady | Good | Same |
| Green Peas, 12/2.5 lb. | Steady | Good | Same |
| Potatoes, FF Fancy, 6/5 lb. | Steady | Good | Higher |

Produce Report

Produce- Cold temperatures during the past week in the main lettuce growing area in the Southwest has caused some frost damage to occur on lettuce plants. But, demand for lettuce is reported to be weak which has kept lettuce prices at bay. Warm and dry weather is expected this week in AZ and CA which should improve the lettuce harvest. Cold temperatures are anticipated this week in Florida but are expected to be brief which should limit any damage to tomato crops. Tomato shipments were down 4% last week compared to '11. Tomato prices usually remain steady in Jan.

Lower Higher Higher Lower Higher Higher Lower Lower Lower Higher Lower Lower Lower Lower Lower Lower Lower Lower Lower Higher Higher Lower Higher Lower Lower Higher



| | Market Trend | Supplies |
|-------------------------------|--------------|-----------------|
| Limes (150 count) | Steady | Good |
| Lemons (95 count) | Increasing | Good |
| Lemons (200 count) | Increasing | Good |
| Honeydew (6 ct.) | Increasing | Good |
| Cantaloupe (15 count) | Increasing | Good |
| Blueberries (12 count) | Decreasing | Good |
| Strawberries (12 pints) | Decreasing | Good |
| Avocados, Hass (48 count) | Increasing | Good |
| Bananas (40 lb)-Term. | Increasing | Good |
| Pineapple (7 ct.)- Term. | Increasing | Good |
| Idaho Potato (60 count) | Steady | Good |
| Idaho Potato (70 count) | Steady | Good |
| Idaho Potato (70 count)-Term. | Decreasing | Good |
| Idaho Potato (90 count) | Steady | Good |
| Idaho Potato #2 (6 oz. min.) | Increasing | Good |
| Processing Potato (100 lb) | Steady | Good |
| Yellow Onions (50 lb) | Increasing | Good |
| Yellow Onions (50 lb)-Term. | Increasing | Good |
| Red Onions (25 lb)-Term. | Increasing | Good |
| White Onions (50 lb)-Term. | Decreasing | Good |
| Tomatoes, (large- case) | Steady | Good |
| Tomatoes, (5x6, 25 lb.)-Term. | Decreasing | Good |
| Tomatoes, Vine Ripe, (4x5) | Decreasing | Good |
| Roma Tomatoes (large- case) | Decreasing | Good |
| Roma Tomatoes (xlarge- case) | Increasing | Good |
| Green Peppers (large- case) | Increasing | Good |

Market Report provided by American Restaurant Associationwww.AmericanRestaurantAssociation.com- 888-423-4411

| Red Peppers (large- 15 lb. cs.) | Increasing | Good | Higher |
|---------------------------------|------------|------|--------|
| Iceberg Lettuce (24 count) | Decreasing | Good | Lower |
| Iceberg Lettuce (24 cnt)-Term. | Decreasing | Good | Higher |

Produce Report (continued)

| Leaf Lettuce (24 count) | Decreasing | Good | Lower |
|-----------------------------|------------|------|--------|
| Romaine Lettuce (24 count) | Decreasing | Good | Lower |
| Mesculin Mix (3 lb)-Term. | Increasing | Good | Higher |
| Broccoli (14 cnt.) | Decreasing | Good | Higher |
| Squash (case) | Increasing | Good | Lower |
| Zucchini (case) | Increasing | Good | Higher |
| Green Beans (bushel) | Decreasing | Good | Lower |
| Spinach, Flat 24's | Decreasing | Good | Higher |
| Mushrooms (large), Term. | Decreasing | Good | Higher |
| Cucumbers, Bushel | Increasing | Good | Higher |
| Pickles (200-300 ct.)-Term. | Decreasing | Good | Higher |
| Asparagus (small) | Steady | Good | Lower |
| Freight (CA to City Avg.) | Decreasing | Good | Higher |