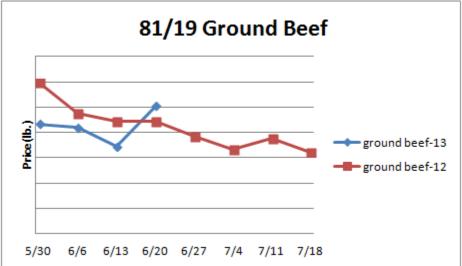
Beef, Veal and Lamb Report

Beef, Veal & Lamb- Beef output last week rose .4% but was 2% less than the same week a year ago. Tight cattle supplies are expected to cause beef production to remain below 2012 levels this summer. The beef markets have weakened as of late due in part to a temporary slowdown in retail feature activity. Still, the lower wholesale beef prices are encouraging buyers to source product with total shipments last week climbing to six month highs. Considerably slower demand is anticipated next month which should weigh on beef prices. Last year, the USDA choice boxed beef cutout declined 9.5% during July. Price USDA, FOB per pound.

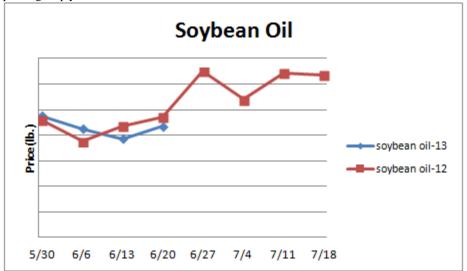


	Market Trend	Supplies	Price vs. Last Year
Live Cattle (Steer)	Decreasing	Good	Higher
Ground Beef 81/19	Increasing	Good	Higher
Ground Chuck	Steady	Good	Lower
109 Export Rib (choice)	Decreasing	Good	Lower
109 Export Rib (prime)	Decreasing	Good	Lower
112a Ribeye (choice)	Decreasing	Good	Lower
112a Ribeye (prime)	Increasing	Good	Lower
116 Chuck (choice)	Increasing	Good	Higher
120 Brisket (choice)	Increasing	Good	Lower
121c Outside Skirt (ch/sel.)	Increasing	Good	Lower
167a Knckle, Trimmed (choice)	Decreasing	Good	Lower
168 Inside Round (choice)	Increasing	Good	Lower
174 Short Loin (choice 0x1)	Decreasing	Good	Lower
174 Short Loin (prime 2x3)	Increasing	Good	Lower
180 1x1 Strip (choice)	Decreasing	Good	Lower
180 1x1 Strip (prime)	Decreasing	Good	Lower
180 0x1 Strip (choice)	Decreasing	Good	Lower
184 Top Butt, boneless (choice)	Decreasing	Good	Lower
184 Top Butt, boneless (prime)	Decreasing	Good	Lower
185a Sirloin Flap (choice)	Decreasing	Good	Higher
185c Loin, Tri-Tip (choice)	Increasing	Good	Higher
189a Tender (select, 5 lb & up)	Decreasing	Good	Lower
189a Tender (choice, 5 lb &up)	Decreasing	Good	Lower
189a Tender (prime, heavy)	Increasing	Good	Lower
193 Flank Steak (choice)	Increasing	Good	Higher
50% Trimmings	Increasing	Good	Higher
65% Trimmings	Decreasing	Good	Higher
75% Trimmings	Increasing	Good	Higher
85% Trimmings	Decreasing	Good	Lower
90% Trimmings	Decreasing	Good	Lower

90% Imported Beef (frozen)	Decreasing	Good	Lower
Veal Rack (Hotel 7 rib)	Steady	Good	Higher
Veal Top Round (cap off)	Steady	Good	Higher

Oil and Grains Report

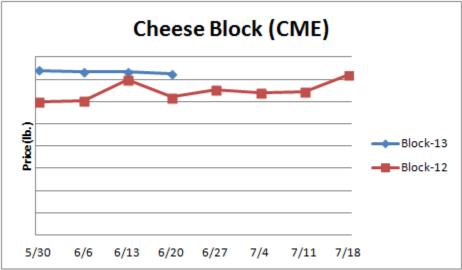
Oil & Grains- U.S. corn and soybean country officially climbed out of drought status in May which bodes well for pending crop yields. The markets should remain inflated next month.



	Market Trend	Supplies	Price vs. Last Year
Soybeans	Decreasing	Good	Higher
Crude Soybean Oil	Increasing	Good	Lower
Soymeal	Decreasing	Good	Higher
Corn	Increasing	Good	Higher
Crude Corn Oil	Decreasing	Good	Lower
Distillers Grain, Dry	Increasing	Good	Higher
Crude Palm Oil	Steady	Good	Lower
Hard Red Winter Wheat	Decreasing	Good	Higher
Dark Northern Spring Wheat	Decreasing	Good	Lower
High Fructose Corn Syrup	Increasing	Good	Higher
Durum Wheat	Increasing	Good	Higher

Dairy Report

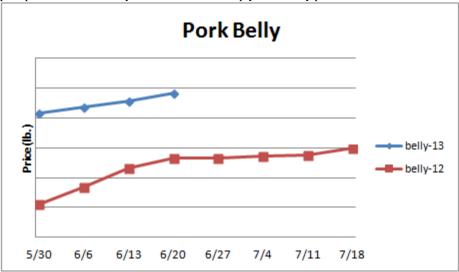
Dairy- The CME butter market has been steady to soft during the last week. Existing butter stocks are ample which continues to weigh on prices. However, a strong discount in the U.S. butter market compared to international butter should encourage exports in the coming months. This factor and seasonally declining dairy output may pressure butter prices modestly higher next month. The CME butter market rose 9% during July of last year. The cheese markets are steady to soft as well but history points to moderate cheese market inflation during the next several weeks.



	Market Trend	Supplies	Price vs. Last Year
Cheese Barrels- CME	Decreasing	Good	Higher
Cheese 40 lb Blocks- CME	Decreasing	Good	Higher
American Cheese	Increasing	Good	Higher
Cheddar Cheese	Increasing	Good	Higher
Mozzarella Cheese	Increasing	Good	Higher
Provolone Cheese	Increasing	Good	Higher
Parmesan Cheese	Increasing	Good	Higher
Butter- One lb Solids	Decreasing	Good	Lower
Nonfat Dry Milk	Increasing	Good	Higher
Whey, Dry	Decreasing	Good	Higher
Class I Milk Base	Steady	Good	Higher
Class II Cream (Heavy Cream)	Increasing	Good	Higher
Class III Milk- CME	Decreasing	Good	Higher
Class IV Milk- CME	Decreasing	Good	Higher

Pork Report

Pork- Pork production last week declined 3.5% but was flat with the same week a year ago due to heavier hog weights. Hog slaughter last week was the smallest for any non-holiday week since May 2010 due to poor pork packer margins. Continued challenged profitability for pork packers may limit pork output for the next week or two. The pork markets are firm in response to the curbed output with belly prices setting a new record high this week. Better pork production later this year should lead to sharply lower belly prices.



	Market Trend	Supplies	Price vs. Last Year
Live Hogs	Increasing	Good	Higher
Belly (bacon)	Increasing	Good	Higher
Spare Rib (4.25 & down)	Increasing	Good	Lower
Ham (23-27 lb)	Increasing	Good	Higher
Loin (bone-in)	Increasing	Good	Lower
Baby Back Rib (1.75 & up)	Increasing	Good	Lower
Tenderloin (1.25 lb)	Decreasing	Good	Lower
Boston Butt, untrimmed 4-8 lb.	Increasing	Good	Higher
Picnic, untrimmed	Increasing	Good	Higher
SS Picnic, smoker trim boxed	Increasing	Good	Higher
42% Trimmings	Increasing	Good	Higher
72% Trimmings	Increasing	Good	Higher

Canned Tomato Report

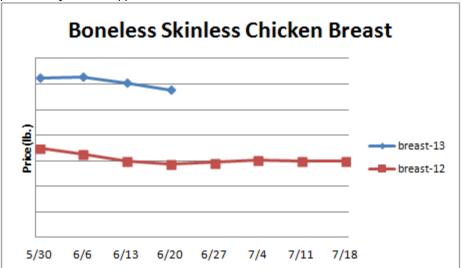
Tomato Products, Canned- Historically inflated raw product costs for canners with the new crop should cause

elevated canned tomato prices to persist.

	Market Trend	Supplies	Price vs. Last Year
Whole Peeled Standard	Steady	Good	Same
Diced, Fancy	Steady	Good	Same
Ketchup, 33%	Steady	Good	Same
Tomato Paste- Ind.	Steady	Good	Same

Poultry Report

Poultry- Chicken output for the week ending June 8th was just .1% larger than a year ago. Broiler egg sets continue trend above last year with the six week moving average currently 1% larger than 2012. This, along with heavier bird weights, should fuel solid chicken production expansion versus last year in the coming months. Still, any chicken output gains are anticipated to be tempered by persisting elevated feed costs this summer. Spot feed costs for chicken producers recently climbed to ten month highs. The chicken breast markets are seasonally weakening with the ARA boneless skinless chicken breast index off nearly \$.20 a pound from the peak. Chicken breast prices may find support soon.

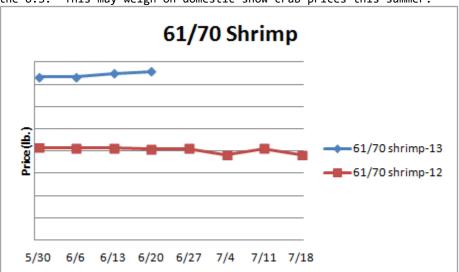


	Market Trend	Supplies	Price vs. Last Year
Whole Chicken (2.5-3 lb-GA)	Increasing	Good	Higher
Chicken Wings, Whole	Increasing	Good	Higher
Chicken Wings, Jumbo Cut	Increasing	Good	Lower
Chicken Breast, Bone-In	Decreasing	Good	Lower
Chicken Breast, Bnless Sknless	Decreasing	Good	Higher
Chicken Tender (random)	Decreasing	Good	Higher
Chicken Tender (sized)	Decreasing	Good	Higher
Chicken Legs (whole)	Increasing	Good	Lower
Chicken Leg Quarters	Steady	Good	Lower
Chicken Thighs, bone in	Decreasing	Good	Higher

Chicken Thighs, boneless	Decreasing	Good	Higher
Large Eggs	Decreasing	Good	Lower
Medium Eggs	Decreasing	Good	Lower
Whole Eggs- Liq	Decreasing	Good	Lower
Egg Whites- Liq	Increasing	Good	Higher
Egg Yolks- Liq	Steady	Good	Higher
Whole Turkey (8-16 lb)	Steady	Good	Higher
Turkey Breast- Bnls/Sknls	Increasing	Good	Higher

Seafood Report

Seafood- The Canadian snow crab harvest is progressing with 80% of the quota landed in Newfoundland and nearly 90% fished in St. Lawrence. The combined Newfoundland and St. Lawrence snow crab quota this year is 4.6% bigger than 2012. A depreciating Japanese yen and higher U.S. dollar are expected to direct more Canadian snow crab to the U.S. This may weigh on domestic snow crab prices this summer.



	Market Trend	Supplies	Price vs. Last Year
Salmon, Whole (10-12 lb)	N/A	Good	N/A
Catfish, Filets	N/A	Good	N/A
Trout, Drn. (8-14 oz)	N/A	Good	N/A
Shrimp (16-20 count)	Increasing	Good	Higher
Shrimp (61-70 count)	Increasing	Good	Higher
Shrimp, Tiger (26-30 count)	Increasing	Good	Higher
Snow Crab Legs (5-8 oz)	Increasing	Good	Lower
Snow Crab Legs (8 oz up)	Increasing	Good	Higher
Cod Tails, 3-7 oz. Frz.	Steady	Good	Lower
Cod Loins, 3-12 oz. Frz.	Decreasing	Good	Lower
Salmon Portions, 4-8 oz. Frz.	Steady	Good	Lower

Bean, Rice, Coffee and Sugar Report

	Market Trend	Supplies	Price vs. Last Year
Pinto Beans	Increasing	Good	Lower
Black Beans	Steady	Good	Lower
Rice, Long Grain	Decreasing	Good	Higher
Coffee Beans	Decreasing	Good	Lower
Sugar	Increasing	Good	Lower
Honey	Steady	Good	Higher

Paper Product Report

Wood Pulp (paper)	Market Trend	Supplies	Price vs. Last Year
NBSK- Paper napkin	Increasing	Good	Higher
42 lb. Linerboard-corrugated box	Increasing	Good	Higher
Plastic Resins (plastic, foam)			
PS-CHH-utensils, cups, to-go cont.	Steady	Good	Higher
PP-HIGP-heavy grade utensils	Steady	Good	Lower
PE-LLD-can liners, film, bags	Steady	Good	Higher

Retail Price Change from Prior Month

	<u>Apr-13</u>	<u>Mar-13</u>	<u>Feb-13</u>
Beef and Veal	Decreasing	Increasing	Increasing
Dairy	Increasing	Decreasing	Decreasing
Pork	Decreasing	Increasing	Increasing
Chicken	Increasing	Increasing	Decreasing
Fresh Fish and Seafood	Increasing	Increasing	Decreasing
Fresh Fruits and Vegetables	Decreasing	Decreasing	Decreasing

Processed Fruits and Vegetables Report

Processed Fruits and Vegetables- The major green pea for processing harvest will expand in the coming

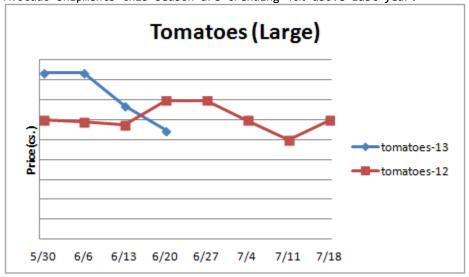
weeks. The processed vegetable markets remain relatively firm.

Canned 6/10	Market Trend	Supplies	Price vs. Last Year
Corn, Fancy Whole Kernel	Steady	Good	Higher
Green Beans, Fancy 4 sv	Steady	Good	Lower
Green Peas, Fancy 4 sv/blend	Steady	Good	Higher
<u>Frozen</u>			
Corn, Cob 96 count	Steady	Good	Lower
Corn, Kernel 12/2.5 lb.	Steady	Good	Higher
Green Beans, Cut 12/2 lb.	Steady	Good	Higher
Green Peas, 12/2.5 lb.	Steady	Good	Higher
Potatoes, FF Fancy, 6/5 lb.	Steady	Good	Lower

Produce Report

Produce- The tomato markets have depreciated during the last week as supplies improve from California. Better tomato shipments are anticipated next month from the eastern growing areas. The iceberg lettuce market remains fairly flat but continues to trend

above 2012 levels. History suggests that modestly higher iceberg lettuce prices may be impending. The iceberg lettuce markets have appreciated in each of the last three Julys by an average of 37%. Solid avocado demand is supporting avocado prices. Avocado shipments this season are trending 40% above last year.



	Market Trend	Supplies	Price vs. Last Year
Limes (150 count)	Steady	Good	Higher
Lemons (95 count)	Increasing	Good	Higher
Lemons (200 count)	Increasing	Good	Lower
Honeydew (6 ct.)	Increasing	Good	Lower
Cantaloupe (15 count)	Decreasing	Good	Lower
Blueberries (12 count)	Decreasing	Good	Higher
Strawberries (12 pints)	Increasing	Good	Higher
Avocados, Hass (48 count)	Decreasing	Good	Higher
Bananas (40 lb)-Term.	Decreasing	Good	Lower
Pineapple (7 ct.)- Term.	Decreasing	Good	Lower
Idaho Potato (60 count)	Steady	Good	Higher
Idaho Potato (70 count)	Steady	Good	Higher
Idaho Potato (70 count)-Term.	Increasing	Good	Higher
Idaho Potato (90 count)	Steady	Good	Higher
Idaho Potato #2 (6 oz. min.)	Steady	Good	Lower
Processing Potato (100 lb)	Steady	Good	Lower
Yellow Onions (50 lb)	Decreasing	Good	Higher
Yellow Onions (50 lb)-Term.	Increasing	Good	Higher
Red Onions (25 lb)-Term.	Decreasing	Good	Lower
White Onions (50 lb)-Term.	Decreasing	Good	Lower
Tomatoes, (large- case)	Decreasing	Good	Lower
Tomatoes, (5x6, 25 lb.)-Term.	Decreasing	Good	Higher
Tomatoes, Vine Ripe, (4x5)	Decreasing	Good	Lower
Roma Tomatoes (large- case)	Decreasing	Good	Lower
Roma Tomatoes (xlarge- case)	Decreasing	Good	Lower
Green Peppers (large- case)	Decreasing	Good	Lower
Red Peppers (large- 15 lb. cs.)	Steady	Good	Higher
Iceberg Lettuce (24 count)	Decreasing	Good	Higher
Iceberg Lettuce (24 cnt)-Term.	Decreasing	Good	Higher

Produce Report (continued)

Leaf Lettuce (24 count)	Increasing	Good	Higher
Romaine Lettuce (24 count)	Increasing	Good	Higher
Mesculin Mix (3 lb)-Term.	Increasing	Good	Same
Broccoli (14 cnt.)	Decreasing	Good	Lower
Squash (case)	Increasing	Good	Higher
Zucchini (case)	Increasing	Good	Higher
Green Beans (bushel)	Increasing	Good	Higher
Spinach, Flat 24's	Decreasing	Good	Lower
Mushrooms (large), Term.	Increasing	Good	Lower
Cucumbers, Bushel	Increasing	Good	Higher
Pickles (200-300 ct.)-Term.	Decreasing	Good	Lower
Asparagus (small)	Increasing	Good	Lower
Freight (CA to City Avg.)	Decreasing	Good	Lower