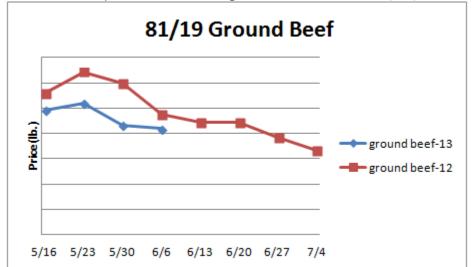
Beef, Veal and Lamb Report

Beef, Veal & Lamb-Beef output last week was shortened due to the holiday and was 1.7% less than a year ago. Year to date beef production is estimated to be 1.1% smaller than 2012. Tight cattle supplies are expected to cause beef output to continue to trend below the prior year levels this summer which should be supportive of beef prices. Still, history tells us that the USDA choice boxed beef index may have peaked for the summer. U.S. beef imports in April were 9% larger than last year and the biggest for any month since July 2010. Strong beef imports may continue to weigh on lean beef trim prices in the coming months. Price USDA, FOB per pound.



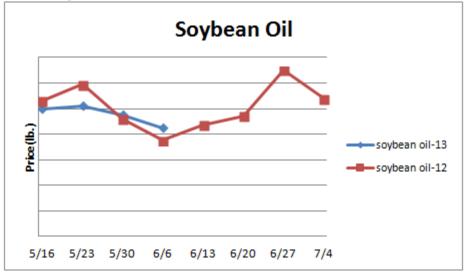
	Market Trend	Supplies	Price vs. Last Year
Live Cattle (Steer)	Increasing	Good	Higher
Ground Beef 81/19	Decreasing	Good	Lower
Ground Chuck	Decreasing	Good	Lower
109 Export Rib (choice)	Increasing	Good	Higher
109 Export Rib (prime)	Increasing	Good	Lower
112a Ribeye (choice)	Decreasing	Good	Higher
112a Ribeye (prime)	Decreasing	Good	Lower
116 Chuck (choice)	Decreasing	Good	Lower
120 Brisket (choice)	Decreasing	Good	Lower
121c Outside Skirt (ch/sel.)	Increasing	Good	Lower
167a Knckle, Trimmed (choice)	Decreasing	Good	Lower
168 Inside Round (choice)	Decreasing	Good	Lower
174 Short Loin (choice 0x1)	Increasing	Good	Higher
174 Short Loin (prime 2x3)	Increasing	Good	Lower
180 1x1 Strip (choice)	Decreasing	Good	Higher
180 1x1 Strip (prime)	Decreasing	Good	Lower
180 0x1 Strip (choice)	Increasing	Good	Higher
184 Top Butt, boneless (choice)	Increasing	Good	Higher
184 Top Butt, boneless (prime)	Decreasing	Good	Higher
185a Sirloin Flap (choice)	Decreasing	Good	Higher
185c Loin, Tri-Tip (choice)	Steady	Good	Higher
189a Tender (select, 5 lb & up)	Decreasing	Good	Lower
189a Tender (choice, 5 lb &up)	Decreasing	Good	Higher
189a Tender (prime, heavy)	Increasing	Good	Lower
193 Flank Steak (choice)	Increasing	Good	Higher
50% Trimmings	Decreasing	Good	Higher
65% Trimmings	Decreasing	Good	Higher
75% Trimmings	Decreasing	Good	Lower
85% Trimmings	Decreasing	Good	Lower
90% Trimmings	Decreasing	Good	Lower

Market Report provided by American Restaurant Associationwww.AmericanRestaurantAssociation.com- 888-423-4411

90% Imported Beef (frozen)	Decreasing	Good	Lower
Veal Rack (Hotel 7 rib)	Increasing	Good	Higher
Veal Top Round (cap off)	Increasing	Good	Higher

Oil and Grains Report

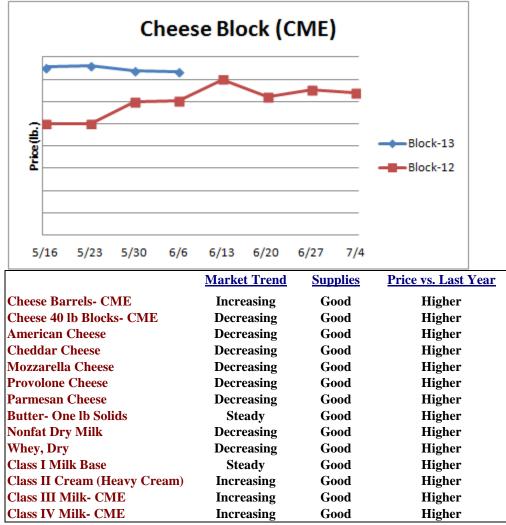
Oil & Grains- Soybean planting remains behind due to wet weather. Relatively inflated grain prices are anticipated to endure deep into the summer.



	Market Trend	Supplies	Price vs. Last Year
Soybeans	Increasing	Good	Higher
Crude Soybean Oil	Decreasing	Good	Higher
Soymeal	Increasing	Good	Higher
Corn	Decreasing	Good	Higher
Crude Corn Oil	Decreasing	Good	Lower
Distillers Grain, Dry	Increasing	Good	Higher
Crude Palm Oil	Increasing	Good	Lower
Hard Red Winter Wheat	Increasing	Good	Higher
Dark Northern Spring Wheat	Increasing	Good	Higher
High Fructose Corn Syrup	Decreasing	Good	Higher
Durum Wheat	Decreasing	Good	Higher

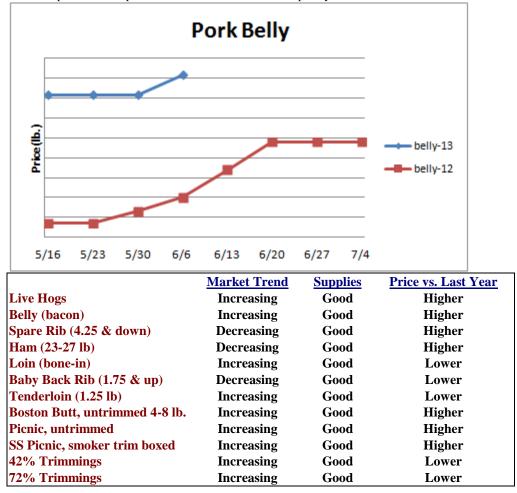
Dairy Report

Dairy- The CME cheese markets have moved lower during the last week pressured by seasonally strong milk production and ample U.S. cheese supplies. Cheese prices are anticipated to find a bottom soon as the domestic markets continue to trend well below international cheese prices. Solid exports could help bring upward pressure to cheese prices this summer. April U.S. cheese exports were 5.7% more than the previous year and the second largest for any month on record. The CME butter market is fairly stable but higher butter prices are anticipated next month.



Pork Report

Pork- Pork production last week was 2.3% bigger than a year ago although year to date output is .9% less than 2012. Pork production this summer is forecasted by the USDA to track 1% above the prior year. U.S. pork exports during April were 13.1% smaller than last year due mostly to pork import restrictions by China and Russia. These trade limitations could temper the seasonal upside price risk for pork in June. Typically pork prices rise roughly 5% this month. April 30th total pork stocks were 6% more than the prior year.



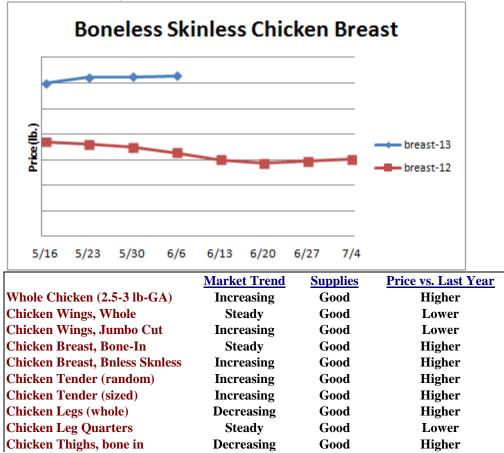
Canned Tomato Report

Tomato Products, Canned- The USDA is projecting the 2013 California tomato for canning harvest to be 4.5% bigger than last year. The markets are steady.

	Market Trend	Supplies	Price vs. Last Year
Whole Peeled Standard	Steady	Good	Same
Diced, Fancy	Steady	Good	Same
Ketchup, 33%	Steady	Good	Same
Tomato Paste- Ind.	Steady	Good	Same

Poultry Report

Poultry-Chicken output for the week ending May 25th was 2% larger than last year. Year to date chicken production is trending 3.5% above the prior year. The USDA is forecasting chicken output for July through August to track 2.4% above 2012. U.S. chicken exports during April were 2.5% more than the previous year and the largest for the month in the last five years. Fairly solid exports could be supportive of the chicken leg quarter market during the summer. The five year average move for chicken leg quarter prices during the next two months is 3.7% lower. Chicken breast prices usually edge downward during this same time period. The chicken wing markets appear to have formed a long term bottom.



Market Report provided by American Restaurant Associationwww.AmericanRestaurantAssociation.com-888-423-4411

Chicken Thighs, boneless	Decreasing	Good	Higher
Large Eggs	Steady	Good	Higher
Medium Eggs	Increasing	Good	Higher
Whole Eggs- Liq	Increasing	Good	Higher
Egg Whites- Liq	Decreasing	Good	Higher
Egg Yolks- Liq	Steady	Good	Higher
Whole Turkey (8-16 lb)	Steady	Good	Lower
Turkey Breast- Bnls/Sknls	Steady	Good	Lower

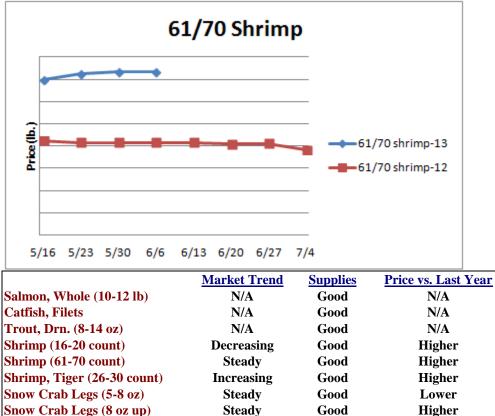
Seafood Report

Cod Tails, 3-7 oz. Frz.

Cod Loins, 3-12 oz. Frz.

Salmon Portions, 4-8 oz. Frz.

Seafood- Disease challenges during the last few months with Chilean salmon as led to reductions in forecasts for the 2013 total salmon supply. Still, U.S. salmon filet and steak imports this spring have been relatively solid. April U.S. salmon filet and steak imports were 2.7% more than the prior year. A rising U.S. dollar could encourage salmon imports this summer which may limit any upside price risk for the salmon markets.



Steady

Steady

Steady

Market Report provided by American Restaurant Associationwww.AmericanRestaurantAssociation.com-888-423-4411

Good

Good

Good

Lower

Lower

Lower

Bean, Rice, Coffee and Sugar Report

	Market Trend	Supplies	Price vs. Last Year
Pinto Beans	Decreasing	Good	Lower
Black Beans	Steady	Good	Lower
Rice, Long Grain	Increasing	Good	Higher
Coffee Beans	Decreasing	Good	Lower
Sugar	Decreasing	Good	Lower
Honey	Steady	Good	Higher

Paper Product Report

Wood Pulp (paper)	Market Trend	Supplies	Price vs. Last Year
NBSK- Paper napkin	Steady	Good	Higher
42 lb. Linerboard-corrugated box	Increasing	Good	Higher
Plastic Resins (plastic, foam)			
PS-CHH-utensils, cups, to-go cont.	Steady	Good	Higher
PP-HIGP- heavy grade utensils	Decreasing	Good	Lower
PE-LLD- can liners, film, bags	Steady	Good	Higher

Retail Price Change from Prior Month

	<u>Apr-11</u>	<u>Mar-11</u>	Feb-11
Beef and Veal	Increasing	Increasing	Increasing
Dairy	Increasing	Increasing	Increasing
Pork	Decreasing	Increasing	Increasing
Chicken	Increasing	Decreasing	Increasing
Fresh Fish and Seafood	Increasing	Increasing	Increasing
Fresh Fruits and Vegetables	Decreasing	Increasing	Increasing

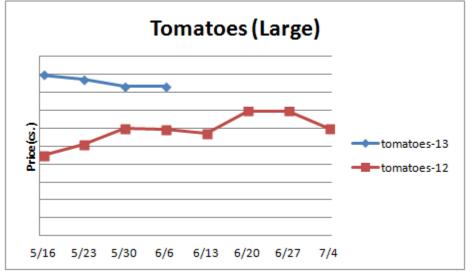
Processed Fruits and Vegetables Report

Processed Fruits and Vegetables- Frozen green pea stocks at the end of April were 8% less than the previous year. The processed vegetable markets remain firm.

<u>Canned 6/10</u>	Market Trend	Supplies	<u>Price vs. Last Year</u>
Corn, Fancy Whole Kernel	Steady	Good	Higher
Green Beans, Fancy 4 sv	Steady	Good	Lower
Green Peas, Fancy 4 sv/blend	Steady	Good	Higher
Frozen			
Corn, Cob 96 count	Steady	Good	Lower
Corn, Kernel 12/2.5 lb.	Steady	Good	Higher
Green Beans, Cut 12/2 lb.	Steady	Good	Higher
Green Peas, 12/2.5 lb.	Steady	Good	Higher
Potatoes, FF Fancy, 6/5 lb.	Steady	Good	Lower

Produce Report

Produce- The iceberg lettuce market has firmed during the last week due in part to quality challenges. Lettuce shipments last week declined 3% from the previous week. Better weather could aid the lettuce crops during the next ten days. Tomato supplies remain limited due in part to the relatively cool spring experienced in the southeast this year. Tomato shipments are expected to improve later this month which could put some modest downward pressure on tomato prices. The avocado markets are firm. History suggests that higher avocado prices may be forthcoming next month.



Market Report provided by American Restaurant Associationwww.AmericanRestaurantAssociation.com-888-423-4411

	Market Trend	Supplies	Price vs. Last Year
Limes (150 count)	Decreasing	Good	Higher
Lemons (95 count)	Increasing	Good	Higher
Lemons (200 count)	Steady	Good	Lower
Honeydew (6 ct.)	Decreasing	Good	Lower
Cantaloupe (15 count)	Steady	Good	Lower
Blueberries (12 count)	Decreasing	Good	Higher
Strawberries (12 pints)	Decreasing	Good	Higher
Avocados, Hass (48 count)	Increasing	Good	Higher
Bananas (40 lb)-Term.	Decreasing	Good	Higher
Pineapple (7 ct.)- Term.	Increasing	Good	Higher
Idaho Potato (60 count)	Increasing	Good	Higher
Idaho Potato (70 count)	Increasing	Good	Higher
Idaho Potato (70 count)-Term.	Increasing	Good	Lower
Idaho Potato (90 count)	Increasing	Good	Higher
Idaho Potato #2 (6 oz. min.)	Steady	Good	Lower
Processing Potato (100 lb)	Steady	Good	Lower
Yellow Onions (50 lb)	Decreasing	Good	Higher
Yellow Onions (50 lb)-Term.	Decreasing	Good	Lower
Red Onions (25 lb)-Term.	Increasing	Good	Higher
White Onions (50 lb)-Term.	Decreasing	Good	Lower
Tomatoes, (large- case)	Steady	Good	Higher
Tomatoes, (5x6, 25 lb.)-Term.	Increasing	Good	Higher
Tomatoes, Vine Ripe, (4x5)	Decreasing	Good	Lower
Roma Tomatoes (large- case)	Decreasing	Good	Higher
Roma Tomatoes (xlarge- case)	Decreasing	Good	Higher
Green Peppers (large- case)	Decreasing	Good	Higher
Red Peppers (large- 15 lb. cs.)	Increasing	Good	Same
Iceberg Lettuce (24 count)	Increasing	Good	Lower
Iceberg Lettuce (24 cnt)-Term.	Increasing	Good	Lower

Produce Report (continued)

Leaf Lettuce (24 count)	Decreasing	Good	Lower
Romaine Lettuce (24 count)	Increasing	Good	Lower
Mesculin Mix (3 lb)-Term.	Increasing	Good	Lower
Broccoli (14 cnt.)	Increasing	Good	Lower
Squash (case)	Decreasing	Good	Lower
Zucchini (case)	Increasing	Good	Lower
Green Beans (bushel)	Decreasing	Good	Lower
Spinach, Flat 24's	Increasing	Good	Lower
Mushrooms (large), Term.	Steady	Good	Same
Cucumbers, Bushel	Increasing	Good	Lower
Pickles (200-300 ct.)-Term.	Increasing	Good	Lower
Asparagus (small)	Decreasing	Good	Lower
Freight (CA to City Avg.)	Increasing	Good	Lower