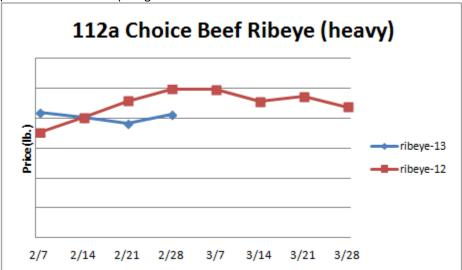
Beef, Veal and Lamb Report

Beef, Veal & Lamb-Beef production last week was 1.7% less than '12. Cattle slaughter this week is expected to be below 600k head for the fourth consecutive week due to the winter storm. Not since Feb '06, has cattle slaughter over a four week period, been so small. Interestingly in '06, the choice boxed beef cutout moved counter seasonally lower during Mar and Apr. The Feb 1 cattle on feed inventory was 6.2% smaller than last year. Cattle placements into feedlots during Jan were 1.6% more than '12. Tight cattle supplies and reduced beef output versus a year ago are anticipated to keep beef prices firm this spring.

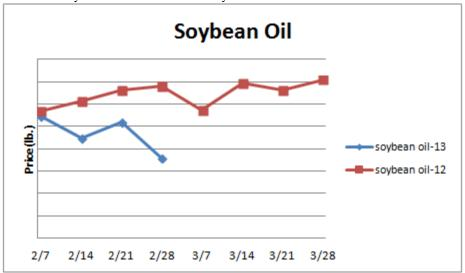


	Market Trend	Supplies	Price vs. Last Year
Live Cattle (Steer)	Decreasing	Good	Lower
Ground Beef 81/19	Increasing	Good	Higher
Ground Chuck	Increasing	Good	Higher
109 Export Rib (choice)	Increasing	Good	Lower
109 Export Rib (prime)	Increasing	Good	Lower
112a Ribeye (choice)	Increasing	Good	Lower
112a Ribeye (prime)	Decreasing	Good	Lower
116 Chuck (choice)	Increasing	Good	Higher
120 Brisket (choice)	Increasing	Good	Lower
121c Outside Skirt (ch/sel.)	Decreasing	Good	Lower
167a Knckle, Trimmed (choice)	Increasing	Good	Lower
168 Inside Round (choice)	Increasing	Good	Lower
174 Short Loin (choice 0x1)	Increasing	Good	Lower
174 Short Loin (prime 2x3)	Increasing	Good	Lower
180 1x1 Strip (choice)	Decreasing	Good	Lower
180 1x1 Strip (prime)	Steady	Good	Lower
180 0x1 Strip (choice)	Decreasing	Good	Lower
184 Top Butt, boneless (choice)	Decreasing	Good	Lower
184 Top Butt, boneless (prime)	Increasing	Good	Lower
185a Sirloin Flap (choice)	Increasing	Good	Lower
185c Loin, Tri-Tip (choice)	Increasing	Good	Lower
189a Tender (select, 5 lb & up)	Decreasing	Good	Lower
189a Tender (choice, 5 lb &up)	Increasing	Good	Lower
189a Tender (prime, heavy)	Decreasing	Good	Lower
193 Flank Steak (choice)	Decreasing	Good	Lower
50% Trimmings	Increasing	Good	Lower
65% Trimmings	Decreasing	Good	Lower
75% Trimmings	Steady	Good	Lower
85% Trimmings	Increasing	Good	Lower
90% Trimmings	Increasing	Good	Lower

90% Imported Beef (frozen)	Decreasing	Good	Lower
Veal Rack (Hotel 7 rib)	Steady	Good	Higher
Veal Top Round (cap off)	Steady	Good	Higher

Oil and Grains Report

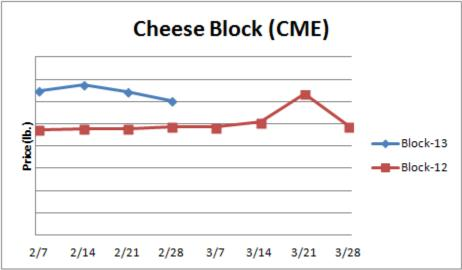
Oil & Grains- Precipitation over the U.S. winter wheat region has helped the wheat crop. Still, wheat prices could firm soon as dry weather is forecasted for early-Mar.



	Market Trend	Supplies	Price vs. Last Year
Soybeans	Decreasing	Good	Higher
Crude Soybean Oil	Decreasing	Good	Lower
Soymeal	Decreasing	Good	Higher
Corn	Decreasing	Good	Higher
Crude Corn Oil	Decreasing	Good	Lower
Distillers Grain, Dry	Increasing	Good	Higher
Crude Palm Oil	Decreasing	Good	Lower
Hard Red Winter Wheat	Decreasing	Good	Higher
Dark Northern Spring Wheat	Decreasing	Good	Lower
High Fructose Corn Syrup	Decreasing	Good	Higher
Durum Wheat	Decreasing	Good	Lower

Dairy Report

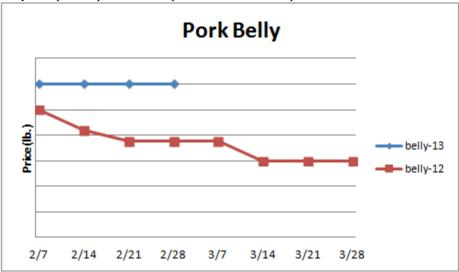
Dairy- The CME butter market is soft due largely to existing ample supplies. Butter stocks on Jan 31 were up 21% versus '12 and were the largest for the month since 1994. Since '08, the average price move over the next three weeks for CME butter is 6.8% higher but any gains this year may be tempered due to heavy stock levels. The cheese markets are trending lower. Total U.S. cheese stocks on Jan 31 were 5% larger than the previous year and second largest for the month since 1984. Cheese supplies are plentiful which could keep cheese prices at bay in the near term.



	Market Trend	Supplies	Price vs. Last Year
Cheese Barrels- CME	Decreasing	Good	Higher
Cheese 40 lb Blocks- CME	Decreasing	Good	Higher
American Cheese	Increasing	Good	Lower
Cheddar Cheese	Decreasing	Good	Higher
Mozzarella Cheese	Decreasing	Good	Higher
Provolone Cheese	Decreasing	Good	Higher
Parmesan Cheese	Decreasing	Good	Higher
Butter- One lb Solids	Decreasing	Good	Higher
Nonfat Dry Milk	Increasing	Good	Higher
Whey, Dry	Decreasing	Good	Lower
Class I Milk Base	Decreasing	Good	Higher
Class II Cream (Heavy Cream)	Increasing	Good	Higher
Class III Milk- CME	Increasing	Good	Higher
Class IV Milk- CME	Decreasing	Good	Higher

Pork Report

Pork- Pork production last week was 3.5% less than '12. Pork output this week has been interrupted by the Midwest winter storm. This is providing some support to the pork markets. Jan 31 cold storage pork inventories were up 3.4% versus '12 but pork belly stocks were down 32%. Still, pork belly prices usually move 2.3% lower in early-Mar. The seasonal price trend for pork is higher during the spring. But, this year's pork price increases may be limited due to likely solid pork output and new import restrictions on U.S. pork.



	Market Trend	Supplies	Price vs. Last Year
Live Hogs	Decreasing	Good	Lower
Belly (bacon)	Steady	Good	Higher
Spare Rib (4.25 & down)	Increasing	Good	Lower
Ham (23-27 lb)	Decreasing	Good	Lower
Loin (bone-in)	Increasing	Good	Lower
Baby Back Rib (1.75 & up)	Increasing	Good	Lower
Tenderloin (1.25 lb)	Increasing	Good	Higher
Boston Butt, untrimmed 4-8 lb.	Increasing	Good	Lower
Picnic, untrimmed	Increasing	Good	Lower
SS Picnic, smoker trim boxed	Decreasing	Good	Higher
42% Trimmings	Steady	Good	Higher
72% Trimmings	Steady	Good	Lower

Canned Tomato Report

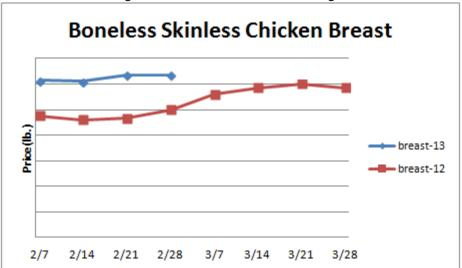
Tomato Products, Canned- Elevated raw product costs for canners are expected to persist in the coming

months. The canned tomato markets are steady to firm.

	Market Trend	Supplies	Price vs. Last Year
Whole Peeled Standard	Steady	Good	Same
Diced, Fancy	Steady	Good	Same
Ketchup, 33%	Steady	Good	Same
Tomato Paste- Ind.	Steady	Good	Same

Poultry Report

Poultry- As of last week, year-to-date chicken slaughter was 1.3% more than the prior year. Bird weights are heavier this year versus '12 which is supporting solid chicken supplies. Chicken producers continue to plan for expanded chicken production. The six-week moving average for broiler egg sets is trending 1.5% above a year ago. The USDA is projecting Q2 chicken output to be .2% more than '12. The ARA chicken wing index has fallen 12.8% this month. The jumbo cut chicken wing market usually declines 8.2% over the next six weeks. The ARA chicken breast index is at its highest price level since Sept. Since '08, the average price move for the boneless skinless chicken breast market during the next six weeks is 8.5% higher.

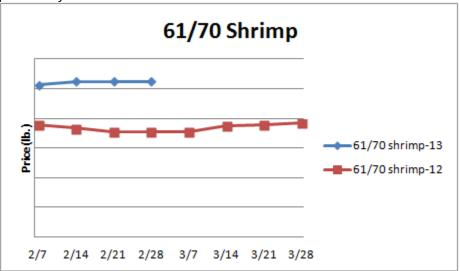


	Market Trend	Supplies	Price vs. Last Year
Whole Chicken (2.5-3 lb-GA)	Increasing	Good	Higher
Chicken Wings, Whole	Decreasing	Good	Higher
Chicken Wings, Jumbo Cut	Decreasing	Good	Lower
Chicken Breast, Bone-In	Increasing	Good	Higher
Chicken Breast, Bnless Sknless	Steady	Good	Higher
Chicken Tender (random)	Steady	Good	Higher
Chicken Tender (sized)	Steady	Good	Lower
Chicken Legs (whole)	Increasing	Good	Lower
Chicken Leg Quarters	Steady	Good	Higher
Chicken Thighs, bone in	Increasing	Good	Higher

Chicken Thighs, boneless	Increasing	Good	Higher
Large Eggs	Decreasing	Good	Higher
Medium Eggs	Decreasing	Good	Higher
Whole Eggs- Liq	Increasing	Good	Higher
Egg Whites- Liq	Increasing	Good	Higher
Egg Yolks- Liq	Decreasing	Good	Higher
Whole Turkey (8-16 lb)	Steady	Good	Lower
Turkey Breast- Bnls/Sknls	Decreasing	Good	Lower

Seafood Report

Seafood- U.S. Gulf of Mexico shrimp landings during Jan were 20% less than last year and 5.2% below the three-year average for the month. Inflated fuel costs have kept shrimp fishing schedules limited. Still, the recently firming U.S. dollar should encourage U.S. shrimp imports and could mitigate any seasonal price increases this spring. Retail fresh fish and seafood prices during Jan were down .6% from the previous year.



	Market Trend	Supplies	Price vs. Last Year
Salmon, Whole (10-12 lb)	Steady	Good	Same
Catfish, Filets	Steady	Good	Lower
Trout, Drn. (8-14 oz)	Steady	Good	Higher
Shrimp (16-20 count)	Increasing	Good	Higher
Shrimp (61-70 count)	Steady	Good	Higher
Shrimp, Tiger (26-30 count)	Increasing	Good	Higher
Snow Crab Legs (5-8 oz)	Steady	Good	Lower
Snow Crab Legs (8 oz up)	Steady	Good	Lower
Cod Tails, 3-7 oz. Frz.	Steady	Good	Lower
Cod Loins, 3-12 oz. Frz.	Steady	Good	Lower
Salmon Portions, 4-8 oz. Frz.	Steady	Good	Lower

Bean, Rice, Coffee and Sugar Report

	Market Trend	Supplies	Price vs. Last Year
Pinto Beans	Decreasing	Good	Lower
Black Beans	Decreasing	Good	Lower
Rice, Long Grain	Increasing	Good	Higher
Coffee Beans	Increasing	Good	Lower
Sugar	Decreasing	Good	Lower
Honey	Steady	Good	Higher

Paper Product Report

Wood Pulp (paper)	Market Trend	Supplies	Price vs. Last Year
NBSK- Paper napkin	Steady	Good	Higher
42 lb. Linerboard-corrugated box	Decreasing	Good	Higher
Plastic Resins (plastic, foam)			
PS-CHH-utensils, cups, to-go cont.	Steady	Good	Higher
PP-HIGP-heavy grade utensils	Steady	Good	Higher
PE-LLD-can liners, film, bags	Steady	Good	Same

Retail Price Change from Prior Month

	<u>Apr-11</u>	<u>Mar-11</u>	<u>Feb-11</u>
Beef and Veal	Increasing	Increasing	Increasing
Dairy	Increasing	Increasing	Increasing
Pork	Decreasing	Increasing	Increasing
Chicken	Increasing	Decreasing	Increasing
Fresh Fish and Seafood	Increasing	Increasing	Increasing
Fresh Fruits and Vegetables	Decreasing	Increasing	Increasing

Processed Fruits and Vegetables Report

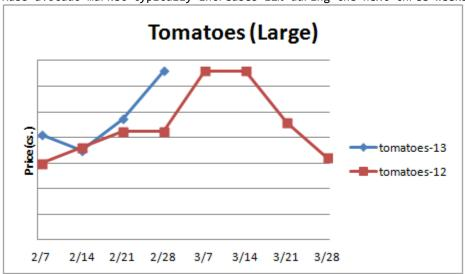
Processed Fruits and Vegetables- Jan 31st frozen cob corn (3%) and green pea (5%) inventories were less

than the previous year. Processed vegetable prices are likely to remain firm this spring.

Canned 6/10	Market Trend	Supplies	Price vs. Last Year
Corn, Fancy Whole Kernel	Steady	Good	Higher
Green Beans, Fancy 4 sv	Steady	Good	Higher
Green Peas, Fancy 4 sv/blend	Steady	Good	Higher
<u>Frozen</u>			
Corn, Cob 96 count	Steady	Good	Higher
Corn, Kernel 12/2.5 lb.	Steady	Good	Higher
Green Beans, Cut 12/2 lb.	Steady	Good	Higher
Green Peas, 12/2.5 lb.	Steady	Good	Higher
Potatoes, FF Fancy, 6/5 lb.	Steady	Good	Higher

Produce Report

Produce- The tomato markets are firm. The tomato harvest in FL is experiencing a transition gap which normally occurs during Feb. Still, FL tomato production tends to pick up in Mar. Mature green tomato prices usually rise 6.2% over the next two weeks. The iceberg lettuce markets are firm due in part to weather challenges in the Yuma-Imperial Valley growing region. But, warmer temperatures are expected later this week which should encourage lettuce output and bring relief to iceberg lettuce prices. The Hass avocado market typically increases 12% during the next three weeks.



	Market Trend	Supplies	Price vs. Last Year
Limes (150 count)	Increasing	Good	Higher
Lemons (95 count)	Steady	Good	Lower
Lemons (200 count)	Steady	Good	Lower
Honeydew (6 ct.)	Increasing	Good	Lower
Cantaloupe (15 count)	Increasing	Good	Higher
Blueberries (12 count)	Increasing	Good	Higher
Strawberries (12 pints)	Steady	Good	Higher
Avocados, Hass (48 count)	Increasing	Good	Lower
Bananas (40 lb)-Term.	Increasing	Good	Lower
Pineapple (7 ct.)- Term.	Increasing	Good	Higher
Idaho Potato (60 count)	Decreasing	Good	Lower
Idaho Potato (70 count)	Steady	Good	Lower
Idaho Potato (70 count)-Term.	Decreasing	Good	Lower
Idaho Potato (90 count)	Steady	Good	Lower
Idaho Potato #2 (6 oz. min.)	Steady	Good	Lower
Processing Potato (100 lb)	Steady	Good	Lower
Yellow Onions (50 lb)	Decreasing	Good	Higher
Yellow Onions (50 lb)-Term.	Increasing	Good	Higher
Red Onions (25 lb)-Term.	Decreasing	Good	Higher
White Onions (50 lb)-Term.	Decreasing	Good	Higher
Tomatoes, (large- case)	Increasing	Good	Higher
Tomatoes, (5x6, 25 lb.)-Term.	Increasing	Good	Higher
Tomatoes, Vine Ripe, (4x5)	Increasing	Good	Higher
Roma Tomatoes (large- case)	Increasing	Good	Higher
Roma Tomatoes (xlarge- case)	Increasing	Good	Higher
Green Peppers (large- case)	Decreasing	Good	Lower
Red Peppers (large- 15 lb. cs.)	Increasing	Good	Higher
Iceberg Lettuce (24 count)	Increasing	Good	Higher
Iceberg Lettuce (24 cnt)-Term.	Increasing	Good	Higher

Produce Report (continued)

Leaf Lettuce (24 count)	Increasing	Good	Higher
Romaine Lettuce (24 count)	Increasing	Good	Higher
Mesculin Mix (3 lb)-Term.	Decreasing	Good	Higher
Broccoli (14 cnt.)	Increasing	Good	Higher
Squash (case)	Increasing	Good	Higher
Zucchini (case)	Increasing	Good	Higher
Green Beans (bushel)	Increasing	Good	Higher
Spinach, Flat 24's	Increasing	Good	Higher
Mushrooms (large), Term.	Steady	Good	Lower
Cucumbers, Bushel	Increasing	Good	Higher
Pickles (200-300 ct.)-Term.	Increasing	Good	Lower
Asparagus (small)	Steady	Good	Lower
Freight (CA to City Avg.)	Decreasing	Good	Lower