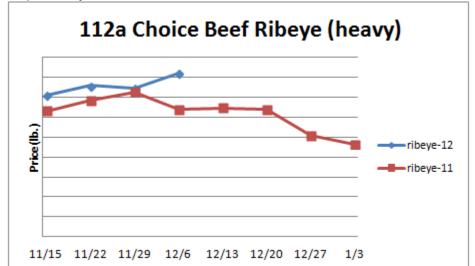
Beef, Veal and Lamb Report

Beef, Veal & Lamb- Beef production last week was 2.3% smaller than the prior year. Beef output is likely to be below year ago levels during the next several months. However, heavier fed cattle weights may temper beef output losses. Forward beef sales for Jan and beyond have been light in recent weeks as buyers remain cautious with the existing inflated beef prices. Various beef end cut markets are expected to move higher this month due to seasonally shifting demand patterns. Not so for the middle meats. The beef tenderloin and ribeye markets typically decline 10% and 23% respectively over the next three weeks.



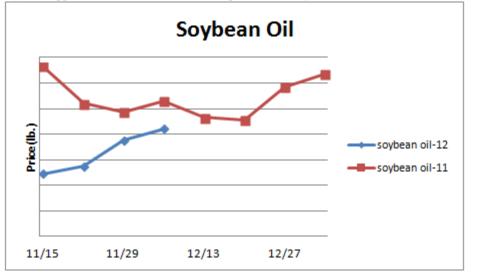
| | Market Trend | Supplies | Price vs. Last Year |
|---------------------------------|--------------|-----------------|---------------------|
| Live Cattle (Steer) | Decreasing | Good | Lower |
| Ground Beef 81/19 | Decreasing | Good | Higher |
| Ground Chuck | Increasing | Good | Higher |
| 109 Export Rib (choice) | Increasing | Good | Higher |
| 109 Export Rib (prime) | Increasing | Good | Lower |
| 112a Ribeye (choice) | Increasing | Good | Higher |
| 112a Ribeye (prime) | Increasing | Good | Lower |
| 116 Chuck (choice) | Increasing | Good | Higher |
| 120 Brisket (choice) | Decreasing | Good | Lower |
| 121c Outside Skirt (ch/sel.) | Decreasing | Good | Higher |
| 167a Knckle, Trimmed (choice) | Decreasing | Good | Lower |
| 168 Inside Round (choice) | Decreasing | Good | Higher |
| 174 Short Loin (choice 0x1) | Increasing | Good | Higher |
| 174 Short Loin (prime 2x3) | Increasing | Good | Lower |
| 180 1x1 Strip (choice) | Increasing | Good | Higher |
| 180 1x1 Strip (prime) | Increasing | Good | Lower |
| 180 0x1 Strip (choice) | Decreasing | Good | Higher |
| 184 Top Butt, boneless (choice) | Increasing | Good | Higher |
| 184 Top Butt, boneless (prime) | Increasing | Good | Higher |
| 185a Sirloin Flap (choice) | Increasing | Good | Higher |
| 185c Loin, Tri-Tip (choice) | Decreasing | Good | Lower |
| 189a Tender (select, 5 lb & up) | Increasing | Good | Higher |
| 189a Tender (choice, 5 lb &up) | Increasing | Good | Higher |
| 189a Tender (prime, heavy) | Increasing | Good | Higher |
| 193 Flank Steak (choice) | Increasing | Good | Higher |
| 50% Trimmings | Increasing | Good | Lower |
| 65% Trimmings | Increasing | Good | Lower |
| 75% Trimmings | Decreasing | Good | Lower |
| 85% Trimmings | Increasing | Good | Higher |
| 90% Trimmings | Increasing | Good | Higher |

Market Report provided by American Restaurant Associationwww.AmericanRestaurantAssociation.com- 888-423-4411

| 90% Imported Beef (frozen) | Increasing | Good | Higher |
|----------------------------|------------|------|--------|
| Veal Rack (Hotel 7 rib) | Steady | Good | Higher |
| Veal Top Round (cap off) | Steady | Good | Higher |

Oil and Grains Report

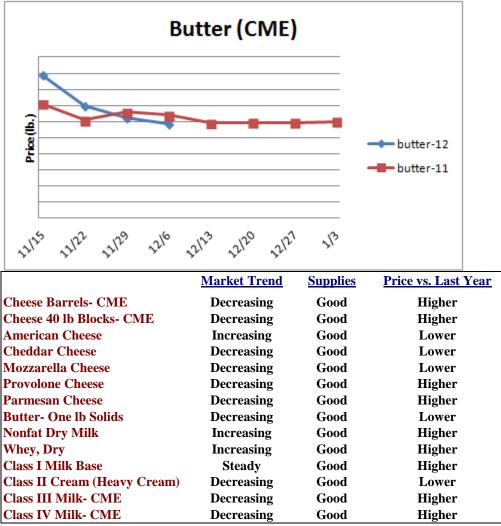
Oil & Grains- Soybean prices are nearly 18% lower from their record highs set three months ago. Tight global soybean supplies could limit further downside price risk for soybeans.



| | Market Trend | Supplies | Price vs. Last Year |
|----------------------------|--------------|-----------------|---------------------|
| Soybeans | Increasing | Good | Higher |
| Crude Soybean Oil | Increasing | Good | Lower |
| Soymeal | Increasing | Good | Higher |
| Corn | Increasing | Good | Higher |
| Crude Corn Oil | Steady | Good | Lower |
| Distillers Grain, Dry | Increasing | Good | Higher |
| Crude Palm Oil | Increasing | Good | Lower |
| Hard Red Winter Wheat | Decreasing | Good | Higher |
| Dark Northern Spring Wheat | Decreasing | Good | Higher |
| High Fructose Corn Syrup | Increasing | Good | Higher |
| Durum Wheat | Decreasing | Good | Lower |

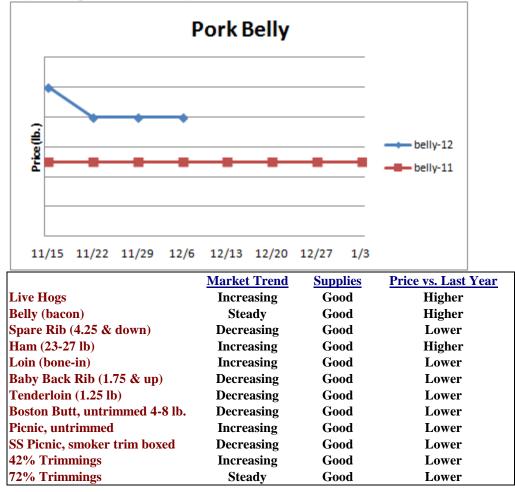
Dairy Report

Dairy- The cheese markets are trending seasonally lower. U.S. cheese prices are becoming more attractive on the international market. If this trend persists, it should encourage U.S. cheese export activity. This factor and the continued slowdown in milk production should limit the near term downside price risk in cheese. The CME butter market settled below the \$1.60 level this week for the first time since July. The downturn in butter prices should encourage better export sales which could temper any seasonal downward pressure for the butter markets in the coming weeks.



Pork Report

Pork- Pork output last week was .5% smaller than the same week last year. Holiday season demand is encouraging pork production. However, hog weights have fallen below year ago levels which signals tighter hog supplies and tempered pork output in the coming weeks. The USDA pork cutout has gained 5% during the last two weeks due in part to rising ham prices. Still, history points to the 23-27 lb. ham market declining 15% during the next three weeks. Baby back rib prices remain near ten year lows.



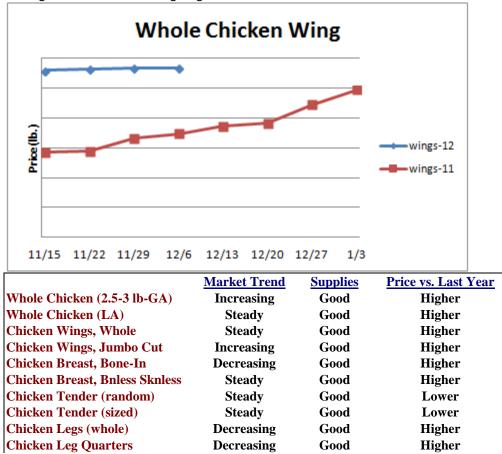
Canned Tomato Report

Tomato Products, Canned- Tomato growers are negotiating with processors their '13 raw product price which should remain inflated. The markets are steady.

| | Market Trend | Supplies | Price vs. Last Year |
|-----------------------|--------------|-----------------|---------------------|
| Whole Peeled Standard | Steady | Good | Same |
| Diced, Fancy | Steady | Good | Same |
| Ketchup, 33% | Steady | Good | Same |
| Tomato Paste- Ind. | Steady | Good | Same |

Poultry Report

Poultry- Chicken producer margins remain challenged by elevated feed costs and only steady chicken prices in recent weeks. The six-week-moving-average for broiler egg sets is trending 1.2% below '11 levels which is a sign that producers are planning to curb winter chicken production. Yet, more broiler egg set data this month will be needed for confirmation. If chicken output does slow, heavier bird weights could temper any considerable chicken output short-falls. The weekly ARA chicken wing index last week priced at its second highest level since Feb. Modestly higher chicken wing prices are anticipated in the coming weeks. Chicken breast prices tend to remain flat during Dec before starting higher in Jan.

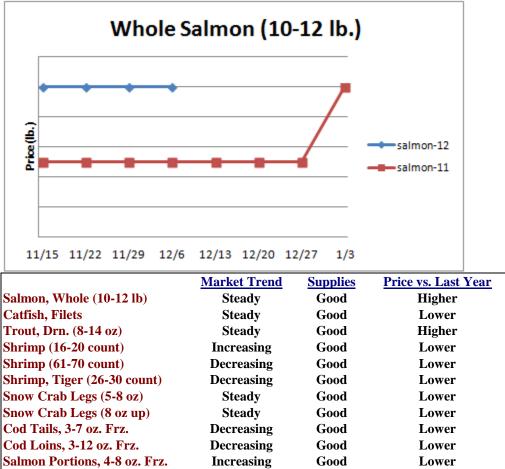


Market Report provided by American Restaurant Associationwww.AmericanRestaurantAssociation.com-888-423-4411

| Chicken Thighs, bone in | Increasing | Good | Higher |
|---------------------------|------------|------|--------|
| Chicken Thighs, boneless | Decreasing | Good | Higher |
| Large Eggs | Steady | Good | Higher |
| Medium Eggs | Steady | Good | Higher |
| Whole Eggs- Liq | Increasing | Good | Higher |
| Egg Whites- Liq | Increasing | Good | Lower |
| Egg Yolks- Liq | Decreasing | Good | Higher |
| Whole Turkey (8-16 lb) | Decreasing | Good | Lower |
| Turkey Breast- Bnls/Sknls | Decreasing | Good | Lower |

Seafood Report

Seafood- The snow crab markets remain below year ago levels. The Alaskan Bering Sea snow crab fishing season is expected to pick up after the holidays. The '12/13 quota for Bering Sea snow crabs is 25% smaller than the last season but still the second largest since '07. Yet, the snow crab markets may look to Canada's season next Spring for price direction. Relatively fairly steady snow crab prices could persist during this month.



Market Report provided by American Restaurant Associationwww.AmericanRestaurantAssociation.com- 888-423-4411

Bean, Rice, Coffee and Sugar Report

| | Market Trend | Supplies | Price vs. Last Year |
|------------------|---------------------|-----------------|---------------------|
| Pinto Beans | Steady | Good | Lower |
| Black Beans | Increasing | Good | Lower |
| Rice, Long Grain | Steady | Good | Lower |
| Coffee Beans | Increasing | Good | Lower |
| Sugar | Decreasing | Good | Lower |
| Honey | Steady | Good | Higher |

Paper Product Report

| Wood Pulp (paper) | Market Trend | Supplies | <u>Price vs. Last Year</u> |
|---------------------------------------|--------------|-----------------|----------------------------|
| NBSK- Paper napkin | Increasing | Good | Lower |
| 42 lb. Linerboard-corrugated box | Increasing | Good | Higher |
| Plastic Resins (plastic, foam) | | | |
| PS-CHH-utensils, cups, to-go cont. | Steady | Good | Higher |
| PP-HIGP- heavy grade utensils | Increasing | Good | Same |
| PE-LLD- can liners, film, bags | Steady | Good | Higher |

Retail Price Change from Prior Month

| | <u>Apr-11</u> | <u>Mar-11</u> | <u>Feb-11</u> |
|-----------------------------|---------------|---------------|---------------|
| Beef and Veal | Increasing | Increasing | Increasing |
| Dairy | Increasing | Increasing | Increasing |
| Pork | Decreasing | Increasing | Increasing |
| Chicken | Increasing | Decreasing | Increasing |
| Fresh Fish and Seafood | Increasing | Increasing | Increasing |
| Fresh Fruits and Vegetables | Decreasing | Increasing | Increasing |

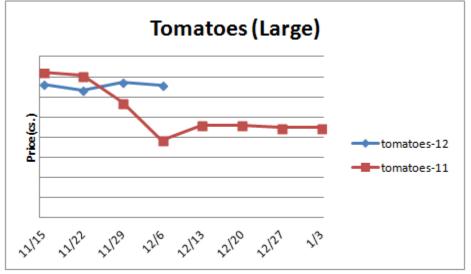
Processed Fruits and Vegetables Report

Processed Fruits and Vegetables- The Oct 31 frozen cob corn (2%), cut corn (1%) and green bean (48%) inventories were more than the prior year. The processed vegetable markets are steady.

| Canned 6/10 | Market Trend | Supplies | <u>Price vs. Last Year</u> |
|------------------------------|--------------|-----------------|----------------------------|
| Corn, Fancy Whole Kernel | Steady | Good | Higher |
| Green Beans, Fancy 4 sv | Steady | Good | Higher |
| Green Peas, Fancy 4 sv/blend | Steady | Good | Higher |
| Frozen | | | |
| Corn, Cob 96 count | Steady | Good | Higher |
| Corn, Kernel 12/2.5 lb. | Steady | Good | Higher |
| Green Beans, Cut 12/2 lb. | Steady | Good | Higher |
| Green Peas, 12/2.5 lb. | Steady | Good | Higher |
| Potatoes, FF Fancy, 6/5 lb. | Steady | Good | Higher |

Produce Report

Produce- The potato markets remain historically low. Total '12 U.S. fall potato production was up 7.9% versus last year while potato output from ID was 11.3% bigger than a year ago. The downside risk for the potato markets from here is likely nominal. Favorable weather in FL over the past week has supported the tomato harvests. Tomato shipments from FL last week were 35% better than the previous week. The mature green tomato markets usually fall in mid-Dec due in part to Mexican tomato supplies becoming more available. Iceberg lettuce prices are seasonally weakening.



Market Report provided by American Restaurant Associationwww.AmericanRestaurantAssociation.com-888-423-4411

| | Market Trend | Supplies | Price vs. Last Year |
|---------------------------------|--------------|-----------------|---------------------|
| Limes (150 count) | Decreasing | Good | Higher |
| Lemons (95 count) | Decreasing | Good | Lower |
| Lemons (200 count) | Increasing | Good | Lower |
| Honeydew (6 ct.) | Decreasing | Good | Lower |
| Cantaloupe (15 count) | Steady | Good | Higher |
| Blueberries (12 count) | Increasing | Good | Higher |
| Strawberries (12 pints) | Increasing | Good | Same |
| Avocados, Hass (48 count) | Decreasing | Good | Lower |
| Bananas (40 lb)-Term. | Increasing | Good | Higher |
| Pineapple (7 ct.)- Term. | Decreasing | Good | Lower |
| Idaho Potato (60 count) | Decreasing | Good | Lower |
| Idaho Potato (70 count) | Decreasing | Good | Lower |
| Idaho Potato (70 count)-Term. | Increasing | Good | Higher |
| Idaho Potato (90 count) | Decreasing | Good | Lower |
| Idaho Potato #2 (6 oz. min.) | Decreasing | Good | Lower |
| Processing Potato (100 lb) | Decreasing | Good | Lower |
| Yellow Onions (50 lb) | Increasing | Good | Higher |
| Yellow Onions (50 lb)-Term. | Increasing | Good | Higher |
| Red Onions (25 lb)-Term. | Increasing | Good | Higher |
| White Onions (50 lb)-Term. | Decreasing | Good | Higher |
| Tomatoes, (large- case) | Decreasing | Good | Higher |
| Tomatoes, (5x6, 25 lb.)-Term. | Increasing | Good | Higher |
| Tomatoes, Vine Ripe, (4x5) | Steady | Good | Higher |
| Roma Tomatoes (large- case) | Increasing | Good | Higher |
| Roma Tomatoes (xlarge- case) | Increasing | Good | Higher |
| Green Peppers (large- case) | Decreasing | Good | Lower |
| Red Peppers (large- 15 lb. cs.) | Decreasing | Good | Lower |
| Iceberg Lettuce (24 count) | Decreasing | Good | Lower |
| Iceberg Lettuce (24 cnt)-Term. | Decreasing | Good | Higher |

Produce Report (continued)

| Leaf Lettuce (24 count) | Decreasing | Good | Lower |
|-----------------------------------|------------|------|--------|
| Romaine Lettuce (24 count) | Decreasing | Good | Higher |
| Mesculin Mix (3 lb)-Term. | Decreasing | Good | Lower |
| Broccoli (14 cnt.) | Decreasing | Good | Lower |
| Squash (case) | Decreasing | Good | Same |
| Zucchini (case) | Decreasing | Good | Lower |
| Green Beans (bushel) | Decreasing | Good | Lower |
| Spinach, Flat 24's | Decreasing | Good | Lower |
| Mushrooms (large), Term. | Decreasing | Good | Higher |
| Cucumbers, Bushel | Decreasing | Good | Higher |
| Pickles (200-300 ct.)-Term. | Decreasing | Good | Higher |
| Asparagus (small) | Decreasing | Good | Lower |
| Freight (CA to City Avg.) | Decreasing | Good | Lower |