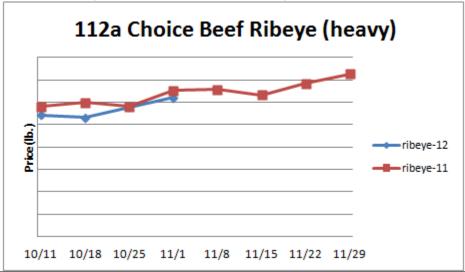
Beef, Veal and Lamb Report

Beef, Veal & Lamb- Beef production last week increased 1.1% but was 2.1% less than the same week a year ago. Beef packer margins have deteriorated due to various beef markets weakening and persisting inflated cattle prices. Thus, beef output is expected to be curbed roughly 1% this week. Many of the beef end cut markets are moving lower due to seasonally slowing demand. History indicates that further beef end cut market declines may be forthcoming. Usually the chuck markets depreciate 9% during the next 5 weeks. Holiday season demand for beef ribeyes and tenderloins remains solid.

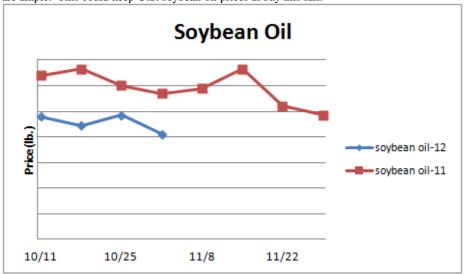


	Market Trend	Supplies	Price vs. Last Year
Live Cattle (Steer)	Decreasing	Good	Higher
Ground Beef 81/19	Increasing	Good	Higher
Ground Chuck	Decreasing	Good	Higher
109 Export Rib (choice)	Increasing	Good	Higher
109 Export Rib (prime)	Decreasing	Good	Lower
112a Ribeye (choice)	Increasing	Good	Lower
112a Ribeye (prime)	Increasing	Good	Higher
116 Chuck (choice)	Decreasing	Good	Higher
120 Brisket (choice)	Decreasing	Good	Higher
121c Outside Skirt (ch/sel.)	Increasing	Good	Higher
167a Knckle, Trimmed (choice)	Decreasing	Good	Higher
168 Inside Round (choice)	Increasing	Good	Higher
174 Short Loin (choice 0x1)	Increasing	Good	Higher
174 Short Loin (prime 2x3)	Decreasing	Good	Higher
180 1x1 Strip (choice)	Increasing	Good	Higher
180 1x1 Strip (prime)	Increasing	Good	Lower
180 0x1 Strip (choice)	Increasing	Good	Higher
184 Top Butt, boneless (choice)	Decreasing	Good	Higher
184 Top Butt, boneless (prime)	Decreasing	Good	Higher
185a Sirloin Flap (choice)	Decreasing	Good	Higher
185c Loin, Tri-Tip (choice)	Increasing	Good	Lower
189a Tender (select, 5 lb & up)	Decreasing	Good	Higher
189a Tender (choice, 5 lb &up)	Increasing	Good	Higher
189a Tender (prime, heavy)	Decreasing	Good	Higher
193 Flank Steak (choice)	Decreasing	Good	Higher
50% Trimmings	Decreasing	Good	Lower
65% Trimmings	Increasing	Good	Lower
75% Trimmings	Increasing	Good	Higher
85% Trimmings	Decreasing	Good	Higher
90% Trimmings	Steady	Good	Higher
90% Imported Beef (frozen)	Increasing	Good	Higher
	_		

Veal Rack (Hotel 7 rib)	Steady	Good	Higher	
Veal Top Round (cap off)	Increasing	Good	Higher	

Oil and Grains Report

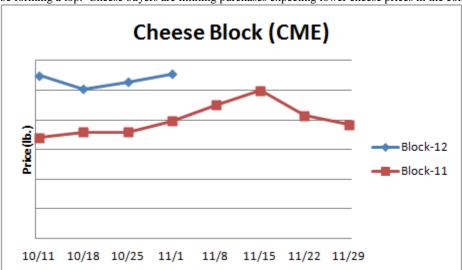
Oil & Grains- Palm oil prices continue to trend at abnormal discounts to U.S. soybean oil. World palm oil stocks are ample. This could keep U.S. soybean oil prices at bay this fall.



	Market Trend	Supplies	Price vs. Last Year
Soybeans	Decreasing	Good	Higher
Crude Soybean Oil	Decreasing	Good	Lower
Soymeal	Increasing	Good	Higher
Corn	Decreasing	Good	Higher
Crude Corn Oil	Steady	Good	Higher
Distillers Grain, Dry	Increasing	Good	Higher
Crude Palm Oil	Decreasing	Good	Lower
Hard Red Winter Wheat	Decreasing	Good	Higher
Dark Northern Spring Wheat	Decreasing	Good	Higher
High Fructose Corn Syrup	Decreasing	Good	Higher
Durum Wheat	Increasing	Good	Lower

Dairy Report

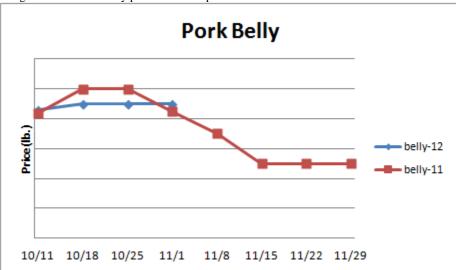
Dairy- The CME butter market has been relatively steady as of late. Slowed milk production has tempered butter supplies but overall inventories appear adequate for holiday business needs. Butter demand should wane as we near the Thanksgiving Holiday which could pressure butter prices downward. Last year the CME butter market declined 28% during the 4 weeks following the first week of November. The cheese markets firmed late last week but appear to be forming a top. Cheese buyers are limiting purchases expecting lower cheese prices in the coming weeks.



	Market Trend	Supplies	Price vs. Last Year
Cheese Barrels- CME	Decreasing	Good	Higher
Cheese 40 lb Blocks- CME	Increasing	Good	Higher
American Cheese	Increasing	Good	Higher
Cheddar Cheese	Increasing	Good	Higher
Mozzarella Cheese	Increasing	Good	Higher
Provolone Cheese	Increasing	Good	Higher
Parmesan Cheese	Increasing	Good	Higher
Butter- One lb Solids	Increasing	Good	Higher
Nonfat Dry Milk	Decreasing	Good	Higher
Whey, Dry	Increasing	Good	Higher
Class I Milk Base	Steady	Good	Higher
Class II Cream (Heavy Cream)	Increasing	Good	Lower
Class III Milk- CME	Decreasing	Good	Higher
Class IV Milk- CME	Decreasing	Good	Higher

Pork Report

Pork- Pork output last week declined .1% but was 1.4% larger than the previous year. Pork production this week has been interrupted in the east by Hurricane Sandy. Although this could bring some support to the pork markets in the near term, the end result is likely to be heavier hog weights and better pork output in the coming weeks. This could put further downward pressure on pork prices. Many of the pork markets have softened as of late with the one exception being bellies. Lower belly prices are anticipated later this month.



	Market Trend	Supplies	Price vs. Last Year
Live Hogs	Decreasing	Good	Lower
Belly (bacon)	Steady	Good	Higher
Spare Rib (4.25 & down)	Decreasing	Good	Lower
Ham (23-27 lb)	Steady	Good	Lower
Loin (bone-in)	Decreasing	Good	Lower
Baby Back Rib (1.75 & up)	Decreasing	Good	Lower
Tenderloin (1.25 lb)	Decreasing	Good	Lower
Boston Butt, untrimmed 4-8 lb.	Decreasing	Good	Lower
Picnic, untrimmed	Increasing	Good	Lower
SS Picnic, smoker trim boxed	Increasing	Good	Lower
42% Trimmings	Decreasing	Good	Lower
72% Trimmings	Steady	Good	Lower

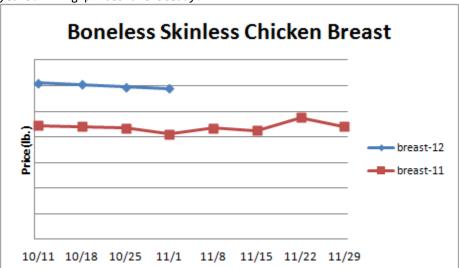
Canned Tomato Report

Tomato Products, Canned- Existing canned tomato supplies are historically ample. Fairly stable canned tomato prices are expected to persist this month.

	Market Trend	Supplies	Price vs. Last Year
Whole Peeled Standard	Steady	Good	Same
Diced, Fancy	Steady	Good	Same
Ketchup, 33%	Steady	Good	Same
Tomato Paste- Ind.	Steady	Good	Same

Poultry Report

Poultry- Elevated spot feed costs continue to be a challenge for chicken producers. Cash feed costs last week for chicken producers were 38% more expensive than the same week a year ago and the highest since mid September. Broiler egg set numbers in recent weeks suggest that producers may be taking steps to slow chicken output further due to the deficient margins. However, chicken output is expected to trend 1% or so above 2011 levels during November. This factor and slowing retail demand could put downward pressure on the chicken breast markets during the next few weeks. The ARA weekly boneless skinless chicken breast index last week was at its highest for the week in 9 years. Wing prices are steady.

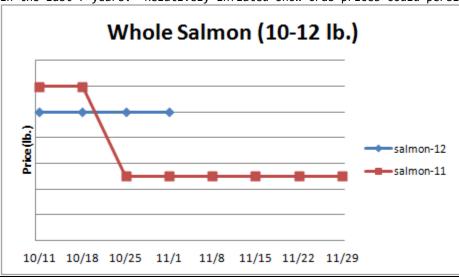


	Market Trend	Supplies	Price vs. Last Year
Whole Chicken (2.5-3 lb-GA)	Increasing	Good	Higher
Whole Chicken (LA)	Steady	Good	Higher
Chicken Wings, Whole	Decreasing	Good	Higher
Chicken Wings, Jumbo Cut	Increasing	Good	Higher
Chicken Breast, Bone-In	Increasing	Good	Higher
Chicken Breast, Bnless Sknless	Decreasing	Good	Higher
Chicken Tender (random)	Steady	Good	Higher
Chicken Tender (sized)	Steady	Good	Higher
Chicken Legs (whole)	Steady	Good	Higher
Chicken Leg Quarters	Steady	Good	Higher
Chicken Thighs, bone in	Steady	Good	Higher
Chicken Thighs, boneless	Steady	Good	Lower

Large Eggs	Increasing	Good	Higher
Medium Eggs	Increasing	Good	Higher
Whole Eggs- Liq	Increasing	Good	Higher
Egg Whites- Liq	Decreasing	Good	Lower
Egg Yolks- Liq	Increasing	Good	Higher
Whole Turkey (8-16 lb)	Increasing	Good	Same
Turkey Breast- Bnls/Sknls	Increasing	Good	Lower

Seafood Report

Seafood- The snow crab markets remain elevated. The Alaskan Bearing Sea snow crab fishing season is underway. However, a majority of the snow crab boat landings are not expected to occur until after the holiday season. The 2012/13 Bearing Sea snow crab quota is 66.35 million pounds, 25% smaller than the prior season but the second largest in the last 7 years. Relatively inflated snow crab prices could persist this month.



	Market Trend	Supplies	Price vs. Last Year
Salmon, Whole (10-12 lb)	Steady	Good	Higher
Catfish, Filets	Steady	Good	Lower
Trout, Drn. (8-14 oz)	Steady	Good	Higher
Shrimp (16-20 count)	Decreasing	Good	Lower
Shrimp (61-70 count)	Increasing	Good	Higher
Shrimp, Tiger (26-30 count)	Steady	Good	Lower
Snow Crab Legs (5-8 oz)	Steady	Good	Lower
Snow Crab Legs (8 oz up)	Steady	Good	Lower
Cod Tails, 3-7 oz. Frz.	Decreasing	Good	Higher
Cod Loins, 3-12 oz. Frz.	Steady	Good	Lower
Salmon Portions, 4-8 oz. Frz.	Steady	Good	Lower

Bean, Rice, Coffee and Sugar Report

	Market Trend	Supplies	Price vs. Last Year
Pinto Beans	Steady	Good	Lower
Black Beans	Increasing	Good	Lower
Rice, Long Grain	Steady	Good	Lower
Coffee Beans	Decreasing	Good	Lower
Sugar	Decreasing	Good	Lower
Honey	Steady	Good	Higher

Paper Product Report

Wood Pulp (paper)	Market Trend	Supplies	Price vs. Last Year
NBSK- Paper napkin	Increasing	Good	Lower
42 lb. Linerboard-corrugated box Plastic Resins (plastic, foam)	Increasing	Good	Lower
PS-CHH-utensils, cups, to-go cont.	Steady	Good	Higher
PP-HIGP-heavy grade utensils	Steady	Good	Lower
PE-LLD-can liners, film, bags	Steady	Good	Same

Retail Price Change from Prior Month

	<u>Apr-11</u>	<u>Mar-11</u>	<u>Feb-11</u>
Beef and Veal	Increasing	Increasing	Increasing
Dairy	Increasing	Increasing	Increasing
Pork	Decreasing	Increasing	Increasing
Chicken	Increasing	Decreasing	Increasing
Fresh Fish and Seafood	Increasing	Increasing	Increasing
Fresh Fruits and Vegetables	Decreasing	Increasing	Increasing

Processed Fruits and Vegetables Report

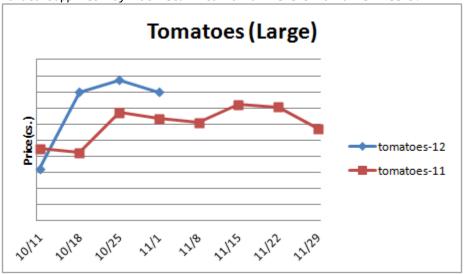
Processed Fruits and Vegetables- Frozen cut corn (7%), cob corn (14%) and green pea (6%) inventories on

September 30th were all less than last year. The markets are firm.

Canned 6/10	Market Trend	Supplies	Price vs. Last Year
Corn, Fancy Whole Kernel	Steady	Good	Higher
Green Beans, Fancy 4 sv	Steady	Good	Higher
Green Peas, Fancy 4 sv/blend	Steady	Good	Higher
<u>Frozen</u>			
Corn, Cob 96 count	Steady	Good	Higher
Corn, Kernel 12/2.5 lb.	Steady	Good	Higher
Green Beans, Cut 12/2 lb.	Steady	Good	Higher
Green Peas, 12/2.5 lb.	Steady	Good	Higher
Potatoes, FF Fancy, 6/5 lb.	Steady	Good	Higher

Produce Report

Produce- The Idaho potato markets continue to price well below year ago levels. The 2012 U.S. fall potato harvest is estimated to be 10% larger than last year contributing to the depressed potato prices. Thanksgiving demand could bring some support in the potato markets during the next few weeks. History suggests that the downside risk in the potato markets from here is likely nominal. Tomato supplies remain limited. Tomato shipments last week fell 7% and were 10% less than the same week a year ago. Tomato supplies may not return to normal levels for a few weeks.



	Market Trend	Supplies	Price vs. Last Year
Limes (150 count)	Steady	Good	Same
Lemons (95 count)	Decreasing	Good	Lower
Lemons (200 count)	Decreasing	Good	Lower
Honeydew (6 ct.)	Decreasing	Good	Higher

Cantaloupe (15 count)	Increasing	Good	Higher
Blueberries (12 count)	Increasing	Good	Higher
Strawberries (12 pints)	Increasing	Good	Higher
Avocados, Hass (48 count)	Increasing	Good	Higher
Bananas (40 lb)-Term.	Increasing	Good	Lower
Pineapple (7 ct.)- Term.	Decreasing	Good	Lower
Idaho Potato (60 count)	Increasing	Good	Lower
Idaho Potato (70 count)	Increasing	Good	Lower
Idaho Potato (70 count)-Term.	Decreasing	Good	Lower
Idaho Potato (90 count)	Increasing	Good	Lower
Idaho Potato #2 (6 oz. min.)	Steady	Good	Lower
Processing Potato (100 lb)	Steady	Good	Higher
Yellow Onions (50 lb)	Increasing	Good	Higher
Yellow Onions (50 lb)-Term.	Decreasing	Good	Higher
Red Onions (25 lb)-Term.	Decreasing	Good	Higher
White Onions (50 lb)-Term.	Decreasing	Good	Higher
Tomatoes, (large- case)	Decreasing	Good	Higher
Tomatoes, (5x6, 25 lb.)-Term.	Increasing	Good	Higher
Tomatoes, Vine Ripe, (4x5)	Decreasing	Good	Higher
Roma Tomatoes (large- case)	Decreasing	Good	Higher
Roma Tomatoes (xlarge- case)	Decreasing	Good	Higher
Green Peppers (large- case)	Decreasing	Good	Lower
Red Peppers (large- 15 lb. cs.)	Steady	Good	Higher
Iceberg Lettuce (24 count)	Decreasing	Good	Lower
Iceberg Lettuce (24 cnt)-Term.	Decreasing	Good	Lower

Produce Report (continued)

Leaf Lettuce (24 count)	Increasing	Good	Higher
Romaine Lettuce (24 count)	Increasing	Good	Higher
Mesculin Mix (3 lb)-Term.	Decreasing	Good	Lower
Broccoli (14 cnt.)	Increasing	Good	Higher
Squash (case)	Decreasing	Good	Lower
Zucchini (case)	Decreasing	Good	Lower
Green Beans (bushel)	Decreasing	Good	Lower
Spinach, Flat 24's	Increasing	Good	Lower
Mushrooms (large), Term.	Increasing	Good	Higher
Cucumbers, Bushel	Decreasing	Good	Lower
Pickles (200-300 ct.)-Term.	Increasing	Good	Lower
Asparagus (small)	Increasing	Good	Higher
Freight (CA to City Avg.)	Decreasing	Good	Lower