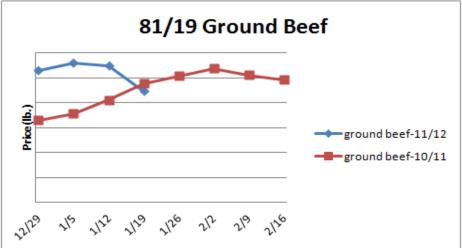
Beef, Veal and Lamb Report

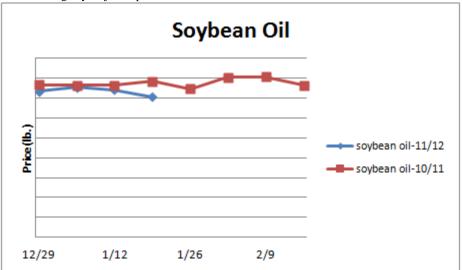
Beef, Veal & Lamb- Beef production last week was 2.9% larger than '11. Beef output could be tempered in the near term due in part to poor packer margins. In Nov, US beef imports were up 8% versus the prior year but were the 2nd smallest for that month since '00. It is estimated that US beef imports from Australia in '11 were the smallest on record going back to '67. If the Australian dollar rises against the US dollar in the coming months, this may continue to ease US beef imports and support lean beef trim prices. Nov US beef exports were 3.4% greater than the same month the previous year.



| | Market Trend | Supplies | Price vs. Last Year |
|---------------------------------|--------------|-----------------|---------------------|
| Live Cattle (Steer) | Steady | Good | Higher |
| Ground Beef 81/19 | Decreasing | Good | Lower |
| Ground Chuck | Decreasing | Good | Lower |
| 109 Export Rib (choice) | Decreasing | Good | Higher |
| 109 Export Rib (prime) | Decreasing | Good | Higher |
| 112a Ribeye (choice) | Decreasing | Good | Higher |
| 112a Ribeye (prime) | Increasing | Good | Higher |
| 116 Chuck (choice) | Decreasing | Good | Lower |
| 120 Brisket (choice) | Decreasing | Good | Higher |
| 121c Outside Skirt (ch/sel.) | Increasing | Good | Higher |
| 167a Knckle, Trimmed (choice) | Decreasing | Good | Higher |
| 168 Inside Round (choice) | Decreasing | Good | Lower |
| 174 Short Loin (choice 0x1) | Decreasing | Good | Higher |
| 174 Short Loin (prime 2x3) | Decreasing | Good | Higher |
| 180 1x1 Strip (choice) | Decreasing | Good | Higher |
| 180 1x1 Strip (prime) | Increasing | Good | Higher |
| 180 0x1 Strip (choice) | Increasing | Good | Higher |
| 184 Top Butt, boneless (choice) | Decreasing | Good | Higher |
| 184 Top Butt, boneless (prime) | Decreasing | Good | Higher |
| 185a Sirloin Flap (choice) | Decreasing | Good | Higher |
| 185c Loin, Tri-Tip (choice) | Decreasing | Good | Higher |
| 189a Tender (select, 5 lb & up) | Increasing | Good | Higher |
| 189a Tender (choice, 5 lb &up) | Decreasing | Good | Higher |
| 189a Tender (prime, heavy) | Decreasing | Good | Higher |
| 193 Flank Steak (choice) | Increasing | Good | Higher |
| 50% Trimmings | Decreasing | Good | Higher |
| 65% Trimmings | Increasing | Good | Higher |
| 75% Trimmings | Increasing | Good | Higher |
| 85% Trimmings | Increasing | Good | Higher |
| 90% Trimmings | Increasing | Good | Higher |
| 90% Imported Beef (frozen) | Increasing | Good | Higher |
| Veal Rack (Hotel 7 rib) | Steady | Good | Higher |
| Veal Top Round (cap off) | Steady | Good | Higher |

Oil and Grains Report

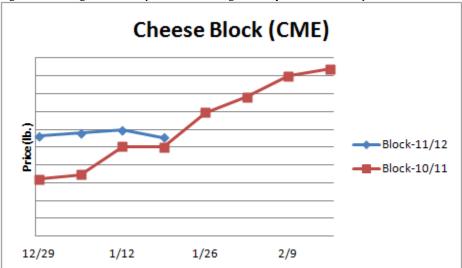
Oil & Grains- The grain markets have depreciated in the last week. Grain prices may be less volatile in the coming weeks barring any major surprises.



| | Market Trend | Supplies | Price vs. Last Year |
|----------------------------|---------------------|-----------------|---------------------|
| Soybeans | Decreasing | Good | Lower |
| Crude Soybean Oil | Decreasing | Good | Lower |
| Soymeal | Decreasing | Good | Lower |
| Corn | Decreasing | Good | Lower |
| Crude Corn Oil | Steady | Good | Lower |
| Distillers Grain, Dry | Decreasing | Good | Higher |
| Crude Palm Oil | Decreasing | Good | Lower |
| Hard Red Winter Wheat | Decreasing | Good | Lower |
| Dark Northern Spring Wheat | Increasing | Good | Lower |
| High Fructose Corn Syrup | Decreasing | Good | Lower |
| Durum Wheat | Decreasing | Good | Lower |

Dairy Report

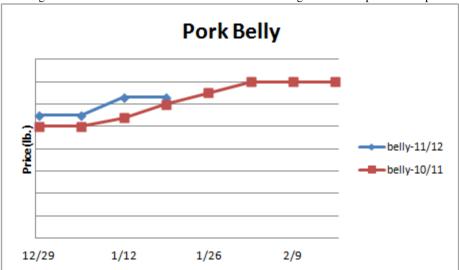
Dairy- US cheese exports in Nov were up 53% versus '10. The CME block and barrel cheese markets are trading at discounts to the global cheese markets which should encourage US exports this winter. The New Zealand dollar has risen against the US dollar as of late. If this price currency trend is reversed, it could put pressure on US cheese prices as New Zealand is a big dairy product exporter. Nov US butter exports were down 11% compared to '10 but were the highest since Aug '11. Butter prices are trending modestly lower but are expected to bottom soon.



| | Market Trend | Supplies | Price vs. Last Year |
|------------------------------|--------------|-----------------|---------------------|
| Cheese Barrels- CME | Decreasing | Good | Higher |
| Cheese 40 lb Blocks- CME | Decreasing | Good | Higher |
| American Cheese | Decreasing | Good | Higher |
| Cheddar Cheese | Increasing | Good | Higher |
| Mozzarella Cheese | Increasing | Good | Higher |
| Provolone Cheese | Increasing | Good | Higher |
| Parmesan Cheese | Increasing | Good | Lower |
| Butter- One lb Solids | Decreasing | Good | Lower |
| Nonfat Dry Milk | Decreasing | Good | Higher |
| Whey, Dry | Increasing | Good | Higher |
| Class I Milk Base | Steady | Good | Higher |
| Class II Cream (Heavy Cream) | Decreasing | Good | Lower |
| Class III Milk- CME | Decreasing | Good | Higher |
| Class IV Milk- CME | Decreasing | Good | Lower |

Pork Report

Pork- Pork output last week was 3.9% greater than a year ago. Pork packer margins remain positive and have encouraged pork production. Nov US pork exports were 31.4% more than the prior year and were a record high. This was mostly due to record pork exports to China. US ham exports in Nov were down 61.8% versus '10 due in part to a declining Mexican Peso versus the US dollar. Mexico is a large US ham importer. The pork belly markets are firm.



| | Market Trend | Supplies | Price vs. Last Year |
|--------------------------------|---------------------|-----------------|---------------------|
| Live Hogs | Increasing | Good | Higher |
| Belly (bacon) | Steady | Good | Higher |
| Spare Rib (4.25 & down) | Decreasing | Good | Higher |
| Ham (23-27 lb) | Increasing | Good | Higher |
| Loin (bone-in) | Increasing | Good | Lower |
| Baby Back Rib (1.75 & up) | Increasing | Good | Higher |
| Tenderloin (1.25 lb) | Increasing | Good | Higher |
| Boston Butt, untrimmed 4-8 lb. | Increasing | Good | Higher |
| Picnic, untrimmed | Decreasing | Good | Lower |
| SS Picnic, smoker trim boxed | Increasing | Good | Higher |
| 42% Trimmings | Decreasing | Good | Lower |
| 72% Trimmings | Decreasing | Good | Lower |

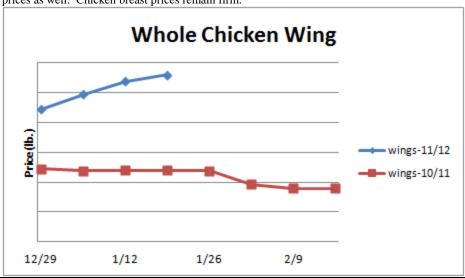
Canned Tomato Report

Tomato Products, Canned- Existing canned tomato supplies are adequate. However, modestly higher canned tomato prices may be realized this summer.

| | Market Trend | Supplies | Price vs. Last Year |
|-----------------------|--------------|----------|---------------------|
| Whole Peeled Standard | Steady | Good | Higher |
| Diced, Fancy | Steady | Good | Higher |
| Ketchup, 33% | Steady | Good | Higher |
| Tomato Paste- Ind. | Steady | Good | Higher |

Poultry Report

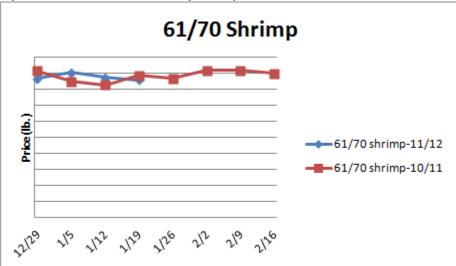
Poultry- Nov US chicken exports were 8.7% smaller than the prior year. This was primarily due to a sharp drop off (68%) in trade with Russia. In fact, Russia has curbed their US poultry buying habits substantially (75%) since '08 due in a large part to rising Russian chicken output. Yet, chicken exports in Nov to China (140%), Japan (19%) and Canada (10%) increased from '10. This year, the ARA chicken breast, wing and leg quarter indexes have risen 4%, 16% and .5% respectively. Due to further poultry cutbacks expected through Q1, the chicken cutout value should remain firm. In fact, record high wing prices are likely to occur soon. The same may hold true for chicken leg quarter prices as well. Chicken breast prices remain firm.



| | Market Trend | Supplies | Price vs. Last Year |
|---------------------------------------|---------------------|-----------------|---------------------|
| Whole Chicken (2.5-3 lb-GA) | Increasing | Good | Higher |
| Whole Chicken (LA) | Steady | Good | Higher |
| Chicken Wings, Whole | Increasing | Good | Higher |
| Chicken Wings, Jumbo Cut | Increasing | Good | Higher |
| Chicken Breast, Bone-In | Increasing | Good | Higher |
| Chicken Breast, Bnless Sknless | Increasing | Good | Higher |
| Chicken Tender (random) | Increasing | Good | Lower |
| Chicken Tender (sized) | Increasing | Good | Higher |
| Chicken Legs (whole) | Increasing | Good | Higher |
| Chicken Leg Quarters | Steady | Good | Higher |
| Chicken Thighs, bone in | Decreasing | Good | Higher |
| Chicken Thighs, boneless | Increasing | Good | Higher |
| Large Eggs | Decreasing | Good | Higher |
| Medium Eggs | Decreasing | Good | Higher |
| Whole Eggs- Liq | Decreasing | Good | Higher |
| Egg Whites- Liq | Decreasing | Good | Higher |
| Egg Yolks- Liq | Decreasing | Good | Higher |
| Whole Turkey (8-16 lb) | Increasing | Good | Higher |
| Turkey Breast- Bnls/Sknls | Steady | Good | Lower |

Seafood Report

Seafood- In Nov, US total shrimp imports and shell-on shrimp imports were down 8.6% and 3.2% respectively compared to the previous year. If the US dollar is relatively inflated in '12, US shrimp imports could rise which would be bearish for shrimp prices. Nearly 90% of the shrimp consumed in the US is imported. US salmon fillet steak imports in Nov were 21% less than the previous year. The whole salmon market is stable.



| | Market Trend | <u>Supplies</u> | Price vs. Last Year |
|-------------------------------|--------------|-----------------|---------------------|
| Salmon, Whole (10-12 lb) | Steady | Good | Lower |
| Catfish, Filets | Steady | Good | Higher |
| Trout, Drn. (8-14 oz) | Steady | Good | Higher |
| Shrimp (16-20 count) | Increasing | Good | Lower |
| Shrimp (61-70 count) | Decreasing | Good | Lower |
| Shrimp, Tiger (26-30 count) | Increasing | Good | Higher |
| Snow Crab Legs (5-8 oz) | Increasing | Good | Lower |
| Snow Crab Legs (8 oz up) | Decreasing | Good | Same |
| Cod Tails, 3-7 oz. Frz. | Increasing | Good | Higher |
| Cod Loins, 3-12 oz. Frz. | Increasing | Good | Higher |
| Salmon Portions, 4-8 oz. Frz. | Decreasing | Good | Lower |

Bean, Rice, Coffee and Sugar Report

| | Market Trend | Supplies | Price vs. Last Year |
|------------------|--------------|-----------------|---------------------|
| Pinto Beans | Increasing | Good | Higher |
| Black Beans | Decreasing | Good | Higher |
| Rice, Long Grain | Decreasing | Good | Lower |
| Coffee Beans | Decreasing | Good | Lower |
| Sugar | Decreasing | Good | Lower |
| Honey | Steady | Good | Higher |

Paper Product Report

| Wood Pulp (paper) | Market Trend | Supplies | Price vs. Last Year |
|------------------------------------|--------------|----------|---------------------|
| NBSK- Paper napkin | Decreasing | Good | Lower |
| 42 lb. Linerboard-corrugated box | Decreasing | Good | Lower |
| Plastic Resins (plastic, foam) | | | |
| PS-CHH-utensils, cups, to-go cont. | Steady | Good | Higher |
| PP-HIGP-heavy grade utensils | Steady | Good | Lower |
| PE-LLD-can liners, film, bags | Increasing | Good | Same |

Retail Price Change from Prior Month

| | Nov-11 | Oct-11 | Sep-11 |
|-----------------------------|------------|------------|------------|
| Beef and Veal | Increasing | Increasing | Increasing |
| Dairy | Decreasing | Increasing | Increasing |
| Pork | Decreasing | Decreasing | Increasing |
| Chicken | Decreasing | Increasing | Increasing |
| Fresh Fish and Seafood | Increasing | Decreasing | Increasing |
| Fresh Fruits and Vegetables | Decreasing | Decreasing | Increasing |

Processed Fruits and Vegetables Report

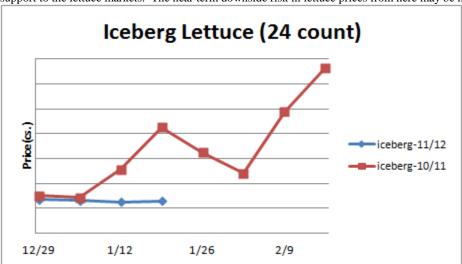
Processed Fruits and Vegetables- Canned vegetable prices are steady. With elevated competing grain prices

in place, acreage for processed vegetables may be limited in '12.

| Canned 6/10 | Market Trend | Supplies | Price vs. Last Year |
|------------------------------|---------------------|-----------------|---------------------|
| Corn, Fancy Whole Kernel | Steady | Good | Higher |
| Green Beans, Fancy 4 sv | Steady | Good | Higher |
| Green Peas, Fancy 4 sv/blend | Steady | Good | Higher |
| <u>Frozen</u> | | | |
| Corn, Cob 96 count | Steady | Good | Higher |
| Corn, Kernel 12/2.5 lb. | Steady | Good | Same |
| Green Beans, Cut 12/2 lb. | Steady | Good | Same |
| Green Peas, 12/2.5 lb. | Steady | Good | Same |
| Potatoes, FF Fancy, 6/5 lb. | Steady | Good | Higher |

Produce Report

Produce- Tomato supplies are entering the US market place in greater volume. Tomato shipments were 5.6% higher last week compared to the previous week. This is pressuring tomato prices lower. Potato stocks in Dec were reported to be historically adequate (up 4%) compared to last year. This should limit any seasonal price appreciation for potato prices this winter. Lettuce shipments fell marginally last week despite better weather conditions. This is bringing some support to the lettuce markets. The near term downside risk in lettuce prices from here may be nominal.



| | Market Trend | Supplies | Price vs. Last Year |
|-------------------------------|--------------|-----------------|---------------------|
| Limes (150 count) | Increasing | Good | Lower |
| Lemons (95 count) | Increasing | Good | Higher |
| Lemons (200 count) | Steady | Good | Higher |
| Honeydew (6 ct.) | Steady | Good | Higher |
| Cantaloupe (15 count) | Increasing | Good | Higher |
| Blueberries (12 count) | Decreasing | Good | Lower |
| Strawberries (12 pints) | Steady | Good | Lower |
| Avocados, Hass (48 count) | Increasing | Good | Lower |
| Bananas (40 lb)-Term. | Increasing | Good | Lower |
| Pineapple (7 ct.)- Term. | Increasing | Good | Higher |
| Idaho Potato (60 count) | Increasing | Good | Lower |
| Idaho Potato (70 count) | Increasing | Good | Lower |
| Idaho Potato (70 count)-Term. | Decreasing | Good | Lower |
| Idaho Potato (90 count) | Increasing | Good | Lower |
| Idaho Potato #2 (6 oz. min.) | Decreasing | Good | Lower |
| Processing Potato (100 lb) | Steady | Good | Lower |
| Yellow Onions (50 lb) | Decreasing | Good | Lower |
| Yellow Onions (50 lb)-Term. | Increasing | Good | Lower |
| Red Onions (25 lb)-Term. | Increasing | Good | Lower |
| White Onions (50 lb)-Term. | Increasing | Good | Higher |
| Tomatoes, (large- case) | Decreasing | Good | Lower |
| Tomatoes, (5x6, 25 lb.)-Term. | Increasing | Good | Lower |
| Tomatoes, Vine Ripe, (4x5) | Decreasing | Good | Lower |
| Roma Tomatoes (large- case) | Decreasing | Good | Lower |
| Roma Tomatoes (xlarge- case) | Decreasing | Good | Lower |
| Green Peppers (large- case) | Increasing | Good | Higher |

| Red Peppers (large- 15 lb. cs.) | Increasing | Good | Lower | |
|---------------------------------|------------|------|-------|--|
| Iceberg Lettuce (24 count) | Increasing | Good | Lower | |
| Iceberg Lettuce (24 cnt)-Term. | Decreasing | Good | Lower | |

Produce Report (continued)

| Leaf Lettuce (24 count) | Increasing | Good | Higher |
|-----------------------------|------------|------|--------|
| Romaine Lettuce (24 count) | Increasing | Good | Lower |
| Mesculin Mix (3 lb)-Term. | Steady | Good | Higher |
| Broccoli (14 cnt.) | Decreasing | Good | Lower |
| Squash (case) | Increasing | Good | Higher |
| Zucchini (case) | Increasing | Good | Higher |
| Green Beans (bushel) | Increasing | Good | Lower |
| Spinach, Flat 24's | Increasing | Good | Lower |
| Mushrooms (large), Term. | Steady | Good | Higher |
| Cucumbers, Bushel | Decreasing | Good | Higher |
| Pickles (200-300 ct.)-Term. | Decreasing | Good | Higher |
| Asparagus (small) | Steady | Good | Higher |
| Freight (CA to City Avg.) | Decreasing | Good | Higher |