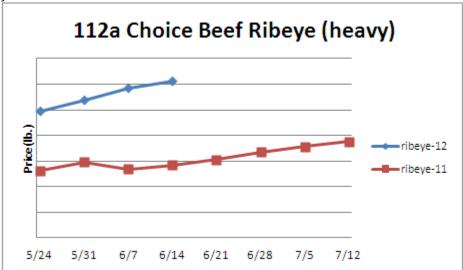
Beef, Veal and Lamb Report

Beef, Veal & Lamb-Beef output last week was 2.6% less than '11. The beef markets are historically elevated but history suggests that seasonal price weakness may occur soon. In April, US beef imports were up 12.8% versus the prior year and were the 2nd highest since July '10. US beef exports in April were down 5.6% compared to last year. The US was a net beef importer in 3 of the first 4 months of '12. This was due in part to a rising US dollar making the US an attractive destination for global beef. If this trend continues it may temper the expected beef production deficit for Q3/Q4 of this year.

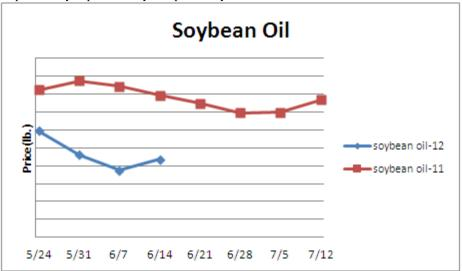


	Market Trend	<u>Supplies</u>	Price vs. Last Year
Live Cattle (Steer)	Increasing	Good	Higher
Ground Beef 81/19	Decreasing	Good	Higher
Ground Chuck	Decreasing	Good	Higher
109 Export Rib (choice)	Increasing	Good	Higher
109 Export Rib (prime)	Increasing	Good	Higher
112a Ribeye (choice)	Increasing	Good	Higher
112a Ribeye (prime)	Decreasing	Good	Higher
116 Chuck (choice)	Increasing	Good	Higher
120 Brisket (choice)	Increasing	Good	Higher
121c Outside Skirt (ch/sel.)	Increasing	Good	Higher
167a Knckle, Trimmed (choice)	Decreasing	Good	Lower
168 Inside Round (choice)	Decreasing	Good	Higher
174 Short Loin (choice 0x1)	Increasing	Good	Higher
174 Short Loin (prime 2x3)	Increasing	Good	Higher
180 1x1 Strip (choice)	Increasing	Good	Higher
180 1x1 Strip (prime)	Increasing	Good	Higher
180 0x1 Strip (choice)	Decreasing	Good	Higher
184 Top Butt, boneless (choice)	Increasing	Good	Higher
184 Top Butt, boneless (prime)	Increasing	Good	Higher
185a Sirloin Flap (choice)	Increasing	Good	Higher
185c Loin, Tri-Tip (choice)	Increasing	Good	Higher
189a Tender (select, 5 lb & up)	Decreasing	Good	Higher
189a Tender (choice, 5 lb &up)	Increasing	Good	Higher
189a Tender (prime, heavy)	Increasing	Good	Higher
193 Flank Steak (choice)	Increasing	Good	Higher
50% Trimmings	Decreasing	Good	Lower
65% Trimmings	Increasing	Good	Lower
75% Trimmings	Steady	Good	Higher
85% Trimmings	Decreasing	Good	Higher
90% Trimmings	Decreasing	Good	Higher

90% Imported Beef (frozen)	Decreasing	Good	Higher
Veal Rack (Hotel 7 rib)	Steady	Good	Higher
Veal Top Round (cap off)	Steady	Good	Higher

Oil and Grains Report

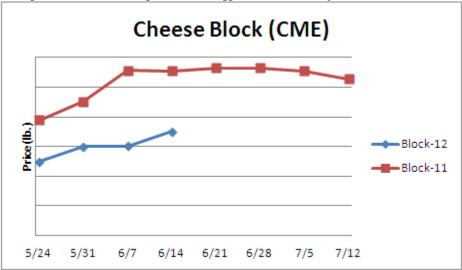
Oil & Grains- The USDA reduced their near term US soybean supply forecast which makes this year's soybean crops critically important. Soybean prices may remain elevated.



	Market Trend	Supplies	Price vs. Last Year
Soybeans	Increasing	Good	Higher
Crude Soybean Oil	Increasing	Good	Lower
Soymeal	Increasing	Good	Higher
Corn	Increasing	Good	Lower
Crude Corn Oil	Decreasing	Good	Lower
Distillers Grain, Dry	Increasing	Good	Higher
Crude Palm Oil	Increasing	Good	Lower
Hard Red Winter Wheat	Increasing	Good	Lower
Dark Northern Spring Wheat	Increasing	Good	Lower
High Fructose Corn Syrup	Increasing	Good	Lower
Durum Wheat	Increasing	Good	Lower

Dairy Report

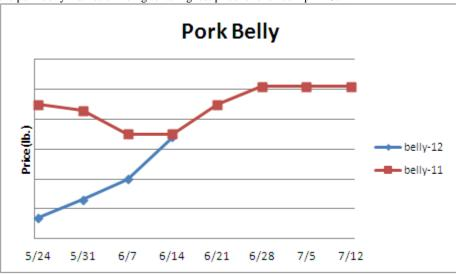
Dairy- The CME butter market is fairly steady but still 8% above its seasonal bottom established last month. International butter prices are only trading at a slight premium to US butter which shouldn't support solid US butter exports. Still, the 5 year average price move for CME butter is 6.3% higher over the next 13 weeks. The CME cheese block market has moved 9.7% higher from its seasonal bottom in March. History points to steady cheese prices in the coming months but the existing momentum suggests modest cheese price increases in the near term.



	Market Trend	Supplies	Price vs. Last Year
Cheese Barrels- CME	Increasing	Good	Lower
Cheese 40 lb Blocks- CME	Increasing	Good	Lower
American Cheese	Steady	Good	Lower
Cheddar Cheese	Decreasing	Good	Lower
Mozzarella Cheese	Decreasing	Good	Lower
Provolone Cheese	Decreasing	Good	Lower
Parmesan Cheese	Decreasing	Good	Lower
Butter- One lb Solids	Increasing	Good	Lower
Nonfat Dry Milk	Increasing	Good	Lower
Whey, Dry	Decreasing	Good	Lower
Class I Milk Base	Steady	Good	Lower
Class II Cream (Heavy Cream)	Increasing	Good	Lower
Class III Milk- CME	Increasing	Good	Lower
Class IV Milk- CME	Increasing	Good	Lower

Pork Report

Pork- Pork production last week was 5.7% more than last year. Heavier hog weights versus '11 have contributed to strong US pork supplies. Pork output is forecasted by the USDA to track 2.4% above the prior year this summer. This could temper any significant price increases for pork in the coming months. Relatively flat sow slaughter suggests that pork production should continue to expand into '13. Most pork markets have moved upward during the past week with the pork belly market climbing to its highest price level since April 13th.



	Market Trend	Supplies	Price vs. Last Year
Live Hogs	Increasing	Good	Higher
Belly (bacon)	Increasing	Good	Lower
Spare Rib (4.25 & down)	Increasing	Good	Lower
Ham (23-27 lb)	Increasing	Good	Lower
Loin (bone-in)	Increasing	Good	Higher
Baby Back Rib (1.75 & up)	Increasing	Good	Lower
Tenderloin (1.25 lb)	Decreasing	Good	Lower
Boston Butt, untrimmed 4-8 lb.	Increasing	Good	Lower
Picnic, untrimmed	Increasing	Good	Lower
SS Picnic, smoker trim boxed	Steady	Good	Lower
42% Trimmings	Steady	Good	Lower
72% Trimmings	Increasing	Good	Lower

Canned Tomato Report

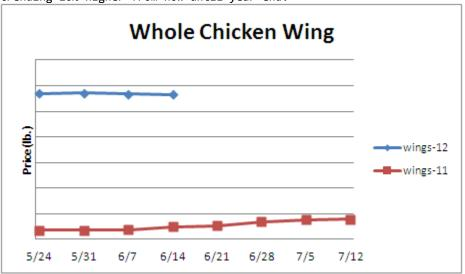
Tomato Products, Canned- The California tomato harvest is expected to get underway early next month.

Canned tomato prices remain steady.

	Market Trend	Supplies	Price vs. Last Year
Whole Peeled Standard	Steady	Good	Higher
Diced, Fancy	Steady	Good	Higher
Ketchup, 33%	Steady	Good	Higher
Tomato Paste- Ind.	Steady	Good	Higher

Poultry Report

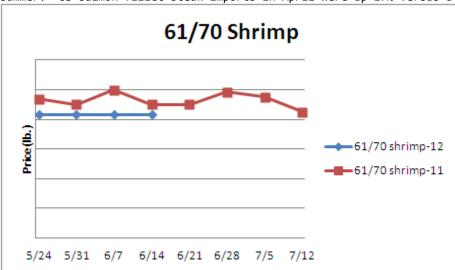
Poultry-US chicken exports during April were 20.4% more than the prior year and were a record for the month. International demand for chicken leg quarters and dark meat remains healthy despite a rising US dollar which typically discourages exports. Chicken leg quarter prices remain historically inflated and usually increase 3% over the next 12 weeks. Broiler type egg sets numbers are seasonally climbing but the 6 week moving average is still 3.5% below the prior year level which should support the chicken markets this summer. Chicken breast prices have been soft as of late but any pending downside risk may only be modest. History points to chicken wing prices trending 16% higher from now until year end.



	Market Trend	Supplies	Price vs. Last Year
Whole Chicken (2.5-3 lb-GA)	Steady	Good	Higher
Whole Chicken (LA)	Steady	Good	Higher
Chicken Wings, Whole	Decreasing	Good	Higher
Chicken Wings, Jumbo Cut	Increasing	Good	Higher
Chicken Breast, Bone-In	Decreasing	Good	Higher
Chicken Breast, Bnless Sknless	Decreasing	Good	Higher
Chicken Tender (random)	Steady	Good	Higher
Chicken Tender (sized)	Steady	Good	Higher
Chicken Legs (whole)	Decreasing	Good	Lower
Chicken Leg Quarters	Decreasing	Good	Higher
Chicken Thighs, bone in	Decreasing	Good	Higher
Chicken Thighs, boneless	Decreasing	Good	Lower
Large Eggs	Steady	Good	Higher
Medium Eggs	Steady	Good	Lower
Whole Eggs- Liq	Increasing	Good	Lower
Egg Whites- Liq	Increasing	Good	Lower
Egg Yolks- Liq	Increasing	Good	Higher
Whole Turkey (8-16 lb)	Steady	Good	Higher
Turkey Breast- Bnls/Sknls	Decreasing	Good	Lower

Seafood Report

Seafood-In April US total shrimp imports and shell-on shrimp imports were up 7% and 2% compared to the previous year. 2012 through April US shrimp imports were 6% larger than the prior year. If the US dollar remains firm versus '11, US shrimp imports may increase further which would likely keep shrimp prices below '11 levels through the summer. US salmon fillet steak imports in April were up 17% versus a year ago.



	Market Trend	Supplies	Price vs. Last Year
Salmon, Whole (10-12 lb)	Steady	Good	Lower
Catfish, Filets	Steady	Good	Higher
Trout, Drn. (8-14 oz)	Steady	Good	Higher
Shrimp (16-20 count)	Increasing	Good	Lower
Shrimp (61-70 count)	Steady	Good	Lower
Shrimp, Tiger (26-30 count)	Steady	Good	Lower
Snow Crab Legs (5-8 oz)	Steady	Good	Lower
Snow Crab Legs (8 oz up)	Steady	Good	Lower
Cod Tails, 3-7 oz. Frz.	Steady	Good	Higher
Cod Loins, 3-12 oz. Frz.	Steady	Good	Lower
Salmon Portions, 4-8 oz. Frz.	Steady	Good	Lower

Bean, Rice, Coffee and Sugar Report

	Market Trend	Supplies	Price vs. Last Year
Pinto Beans	Steady	Good	Higher
Black Beans	Decreasing	Good	Higher
Rice, Long Grain	Steady	Good	Same
Coffee Beans	Decreasing	Good	Lower
Sugar	Increasing	Good	Lower
Honey	Steady	Good	Higher

Paper Product Report

Wood Pulp (paper)	Market Trend	Supplies	Price vs. Last Year
NBSK- Paper napkin	Steady	Good	Lower
42 lb. Linerboard-corrugated box	Increasing	Good	Lower
Plastic Resins (plastic, foam)			
PS-CHH-utensils, cups, to-go cont.	Increasing	Good	Higher
PP-HIGP-heavy grade utensils	Steady	Good	Lower
PE-LLD-can liners, film, bags	Steady	Good	Lower

Retail Price Change from Prior Month

	Feb-12	Jan-12	Dec-11
Beef and Veal	Increasing	Increasing	Increasing
Dairy	Decreasing	Increasing	Decreasing
Pork	Decreasing	Decreasing	Decreasing
Chicken	Increasing	Increasing	Increasing
Fresh Fish and Seafood	Decreasing	Increasing	Increasing
Fresh Fruits and Vegetables	Decreasing	Increasing	Increasing

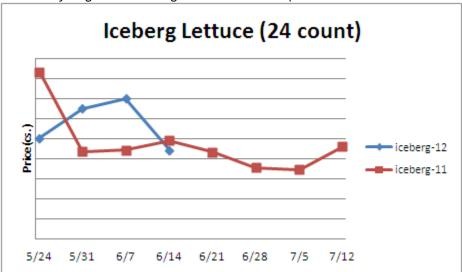
Processed Fruits and Vegetables Report

Processed Fruits and Vegetables- Canned and frozen vegetable prices are higher versus '11 due in part to tight supplies. Fairly firm processed vegetable prices could persist through the summer.

Canned 6/10	Market Trend	Supplies	Price vs. Last Year
Corn, Fancy Whole Kernel	Steady	Good	Higher
Green Beans, Fancy 4 sv	Steady	Good	Higher
Green Peas, Fancy 4 sv/blend	Steady	Good	Higher
<u>Frozen</u>			
Corn, Cob 96 count	Steady	Good	Higher
Corn, Kernel 12/2.5 lb.	Steady	Good	Higher
Green Beans, Cut 12/2 lb.	Steady	Good	Higher
Green Peas, 12/2.5 lb.	Steady	Good	Higher
Potatoes, FF Fancy, 6/5 lb.	Steady	Good	Higher

Produce Report

Produce- The main eastern tomato harvest area is shifting northward to northern Florida and the southeastern states. US tomato supplies are expected to improve later this month when the California harvest expands. Mature green tomato prices typically trend lower from early June into July. Iceberg lettuce shipments declined last week due in a large part to the Memorial Day holiday. Lettuce supplies from Salinas CA are expect to increase with new crops being harvested. The Idaho potato markets usually trend seasonally higher in coming months but then peak in the late summer.



T • (4 = 0)	Market Trend	Supplies	Price vs. Last Year
Limes (150 count)	Steady	Good	Lower
Lemons (95 count)	Decreasing	Good	Higher
Lemons (200 count)	Increasing	Good	Higher
Honeydew (6 ct.)	Decreasing	Good	Lower
Cantaloupe (15 count)	Increasing	Good	Higher
Blueberries (12 count)	Decreasing	Good	Lower
Strawberries (12 pints)	Steady	Good	Same
Avocados, Hass (48 count)	Steady	Good	Lower
Bananas (40 lb)-Term.	Increasing	Good	Lower
Pineapple (7 ct.)- Term.	Decreasing	Good	Higher
Idaho Potato (60 count)	Decreasing	Good	Lower
Idaho Potato (70 count)	Decreasing	Good	Lower
Idaho Potato (70 count)-Term.	Decreasing	Good	Lower
Idaho Potato (90 count)	Decreasing	Good	Lower
Idaho Potato #2 (6 oz. min.)	Decreasing	Good	Lower
Processing Potato (100 lb)	Steady	Good	Lower
Yellow Onions (50 lb)	Decreasing	Good	Lower
Yellow Onions (50 lb)-Term.	Decreasing	Good	Lower
Red Onions (25 lb)-Term.	Decreasing	Good	Higher
White Onions (50 lb)-Term.	Increasing	Good	Higher
Tomatoes, (large- case)	Decreasing	Good	Lower
Tomatoes, (5x6, 25 lb.)-Term.	Decreasing	Good	Lower
Tomatoes, Vine Ripe, (4x5)	Decreasing	Good	Higher
Roma Tomatoes (large- case)	Increasing	Good	Higher
Roma Tomatoes (xlarge- case)	Increasing	Good	Higher
Green Peppers (large- case)	Decreasing	Good	Lower
Red Peppers (large- 15 lb. cs.)	Steady	Good	Higher

Iceberg Lettuce (24 count)	Decreasing	Good	Lower
Iceberg Lettuce (24 cnt)-Term.	Decreasing	Good	Higher

Produce Report (continued)

Leaf Lettuce (24 count)	Decreasing	Good	Higher	1
Romaine Lettuce (24 count)	Increasing	Good	Higher	
Mesculin Mix (3 lb)-Term.	Decreasing	Good	Lower	
Broccoli (14 cnt.)	Decreasing	Good	Lower	
Squash (case)	Decreasing	Good	Lower	
Zucchini (case)	Increasing	Good	Higher	
Green Beans (bushel)	Decreasing	Good	Lower	
Spinach, Flat 24's	Decreasing	Good	Higher	
Mushrooms (large), Term.	Decreasing	Good	Higher	
Cucumbers, Bushel	Decreasing	Good	Lower	
Pickles (200-300 ct.)-Term.	Increasing	Good	Higher	
Asparagus (small)	Decreasing	Good	Higher	
Freight (CA to City Avg.)	Increasing	Good	Higher	