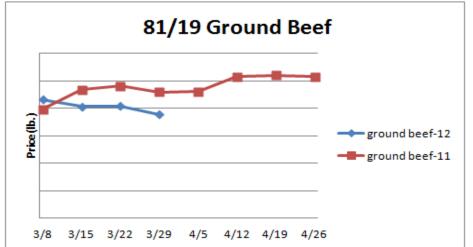
## **Beef, Veal and Lamb Report**

**Beef, Veal & Lamb-** The March 1st cattle on feed inventory was 2.6% larger than '11. Cattle placements into feedlots during Feb were 2.8% more than last year. The Apr 1st near slaughter ready cattle inventory is estimated to be up 6% versus the April 3 year average. Beef production is projected by the USDA to trend 2% below '11 this spring. Still, heavier cattle weights may temper any beef output deficit. Wholesale beef prices continue to move lower due in part to sluggish beef demand. LFTB use is being slowed drastically which could be supportive of the domestic and international lean boneless beef markets.

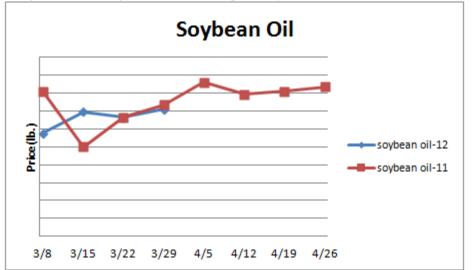


	Market Trend	Supplies	Price vs. Last Year
Live Cattle (Steer)	Decreasing	Good	Higher
Ground Beef 81/19	Decreasing	Good	Lower
Ground Chuck	Increasing	Good	Lower
109 Export Rib (choice)	Decreasing	Good	Higher
109 Export Rib (prime)	Decreasing	Good	Higher
112a Ribeye (choice)	Decreasing	Good	Higher
112a Ribeye (prime)	Increasing	Good	Higher
116 Chuck (choice)	Decreasing	Good	Lower
120 Brisket (choice)	Decreasing	Good	Higher
121c Outside Skirt (ch/sel.)	Increasing	Good	Higher
167a Knckle, Trimmed (choice)	Decreasing	Good	Higher
168 Inside Round (choice)	Decreasing	Good	Lower
174 Short Loin (choice 0x1)	Decreasing	Good	Lower
174 Short Loin (prime 2x3)	Increasing	Good	Higher
180 1x1 Strip (choice)	Decreasing	Good	Higher
180 1x1 Strip (prime)	Increasing	Good	Higher
180 0x1 Strip (choice)	Decreasing	Good	Lower
184 Top Butt, boneless (choice)	Increasing	Good	Higher
184 Top Butt, boneless (prime)	Decreasing	Good	Higher
185a Sirloin Flap (choice)	Decreasing	Good	Higher
185c Loin, Tri-Tip (choice)	Decreasing	Good	Higher
189a Tender (select, 5 lb & up)	Decreasing	Good	Higher
189a Tender (choice, 5 lb &up)	Decreasing	Good	Higher
189a Tender (prime, heavy)	Decreasing	Good	Higher
193 Flank Steak (choice)	Decreasing	Good	Higher
50% Trimmings	Decreasing	Good	Lower
65% Trimmings	Increasing	Good	Higher
75% Trimmings	Increasing	Good	Higher
85% Trimmings	Decreasing	Good	Higher
90% Trimmings	Decreasing	Good	Higher
90% Imported Beef (frozen)	Decreasing	Good	Higher
Veal Rack (Hotel 7 rib)	Steady	Good	Higher
Veal Top Round (cap off)	Steady	Good	Higher

Market Report provided by American Restaurant Associationwww.AmericanRestaurantAssociation.com-888-423-4411

### **Oil and Grains Report**

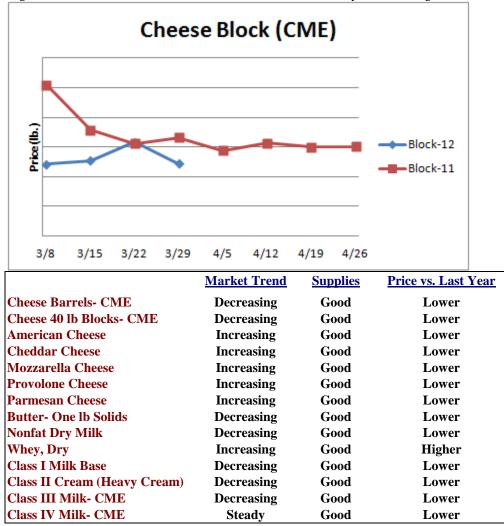
**Oil & Grains-** This Friday the USDA is releasing 2 key crop reports including '12 acreage and stocks. 2012 corn acreage could be the largest since 1944. Grain prices may remain elevated.



	Market Trend	<b>Supplies</b>	<u>Price vs. Last Year</u>
Soybeans	Increasing	Good	Higher
Crude Soybean Oil	Increasing	Good	Lower
Soymeal	Increasing	Good	Higher
Corn	Increasing	Good	Lower
Crude Corn Oil	Steady	Good	Lower
Distillers Grain, Dry	Decreasing	Good	Higher
Crude Palm Oil	Increasing	Good	Higher
Hard Red Winter Wheat	Decreasing	Good	Lower
Dark Northern Spring Wheat	Increasing	Good	Lower
High Fructose Corn Syrup	Decreasing	Good	Lower
Durum Wheat	Steady	Good	Higher

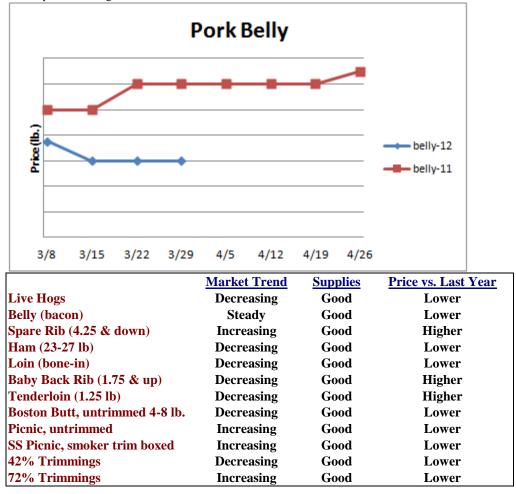
## **Dairy Report**

**Dairy**- The CME cheese block and barrel markets declined 9% and 10% respectively during the last week. American cheese stocks were down 4.6% in Feb versus '11 and declined from the previous month for only the 2nd time in 10 years. The international cheese markets have come under pressure recently. This could limit US cheese export demand and any pending cheese price increases this spring. Butter stocks in Feb were up 48% versus '11 and were the 3rd largest for the month since '95. The CME butter markets could modestly weaken during the next few weeks.



#### **Pork Report**

**Pork-** Pork output last week fell 1.9% but was 1.1% larger than '11. Pork production is anticipated to seasonally wane during the spring. Yet, a building US hog herd could mitigate the impact on pork prices of the typical spring pork output decline. Feb 29th pork cold storage stocks were higher than last year for pork bellies (21%), ribs (3%) and pork trimmings (22%). Total frozen pork supplies were up by 9%. The LFTB beef situation could have repercussions for the pork trimmings markets.



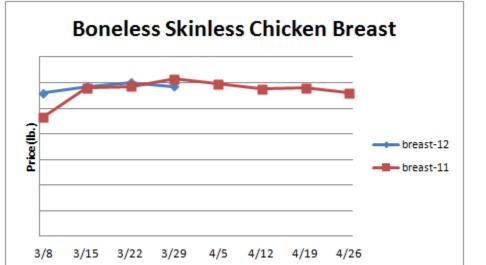
## **Canned Tomato Report**

**Tomato Products, Canned**- Existing canned tomato supplies are adequate for this time of the year. The canned tomato markets are steady.

	<b>Market Trend</b>	<b>Supplies</b>	<u>Price vs. Last Year</u>
Whole Peeled Standard	Steady	Good	Higher
Diced, Fancy	Steady	Good	Higher
Ketchup, 33%	Steady	Good	Higher
Tomato Paste- Ind.	Steady	Good	Higher

### **Poultry Report**

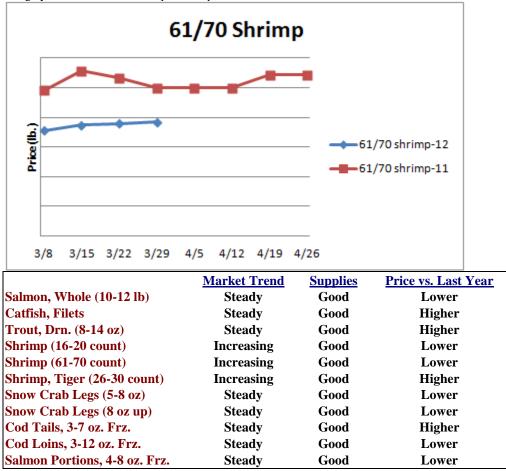
**Poultry**- The Feb broiler type chick hatch was 4% smaller than last year suggesting that chicken production should continue to trend below '11 levels next month. Pullet placements for the broiler hatchery flock during Feb were 1.2% less than a year ago. This summer the broiler hatchery flock is forecasted to be 4% below last year which is bearish for chicken production. Chicken breast prices are up roughly 7% this year. The breast markets are projected to increase further this spring following a seasonal trend. However, improving breast meat yields may temper any forthcoming chicken breast market increases. The chicken leg quarter and thigh markets are expected to set new record high price levels in the coming months.



	Market Trend	<b>Supplies</b>	Price vs. Last Year
Whole Chicken (2.5-3 lb-GA)	Steady	Good	Higher
Whole Chicken (LA)	Increasing	Good	Higher
Chicken Wings, Whole	Increasing	Good	Higher
Chicken Wings, Jumbo Cut	Decreasing	Good	Higher
Chicken Breast, Bone-In	Increasing	Good	Higher
Chicken Breast, Bnless Sknless	Decreasing	Good	Lower
Chicken Tender (random)	Steady	Good	Higher
Chicken Tender (sized)	Steady	Good	Higher
Chicken Legs (whole)	Increasing	Good	Higher
Chicken Leg Quarters	Decreasing	Good	Higher
Chicken Thighs, bone in	Increasing	Good	Higher
Chicken Thighs, boneless	Increasing	Good	Higher
Large Eggs	Increasing	Good	Higher
Medium Eggs	Increasing	Good	Higher
Whole Eggs- Liq	Increasing	Good	Higher
Egg Whites- Liq	Increasing	Good	Lower
Egg Yolks- Liq	Increasing	Good	Higher
Whole Turkey (8-16 lb)	Increasing	Good	Higher
Turkey Breast- Bnls/Sknls	Decreasing	Good	Lower

### **Seafood Report**

**Seafood**- Gulf of Mexico shrimp landings in Feb were 1.4% below '11. This is due in part to rising fuel costs that have challenged fishermen margins. Still, year to date Gulf of Mexico shrimp landings are up roughly 8% versus the 3 year average. The valuation of the US dollar and shrimp import trade will influence pending shrimp prices more so. Roughly 90% of domestic shrimp consumption in the US is from abroad.



### **Bean, Rice, Coffee and Sugar Report**

	Market Trend	<b>Supplies</b>	Price vs. Last Year
Pinto Beans	Steady	Good	Higher
Black Beans	Decreasing	Good	Higher
Rice, Long Grain	Steady	Good	Lower
Coffee Beans	Increasing	Good	Lower
Sugar	Decreasing	Good	Lower
Honey	Steady	Good	Higher

### **Paper Product Report**

Wood Pulp (paper)	Market Trend	<b>Supplies</b>	Price vs. Last Year
NBSK- Paper napkin	Steady	Good	Lower
42 lb. Linerboard-corrugated box	Increasing	Good	Lower
Plastic Resins (plastic, foam)			
PS-CHH-utensils, cups, to-go cont.	Steady	Good	Higher
<b>PP-HIGP-</b> heavy grade utensils	Steady	Good	Higher
<b>PE-LLD-</b> can liners, film, bags	Steady	Good	Higher

## **Retail Price Change from Prior Month**

	Feb-12	Jan-12	Dec-11
Beef and Veal	Increasing	Increasing	Increasing
Dairy	Decreasing	Increasing	Decreasing
Pork	Decreasing	Decreasing	Decreasing
Chicken	Increasing	Increasing	Increasing
Fresh Fish and Seafood	Decreasing	Increasing	Increasing
Fresh Fruits and Vegetables	Decreasing	Increasing	Increasing

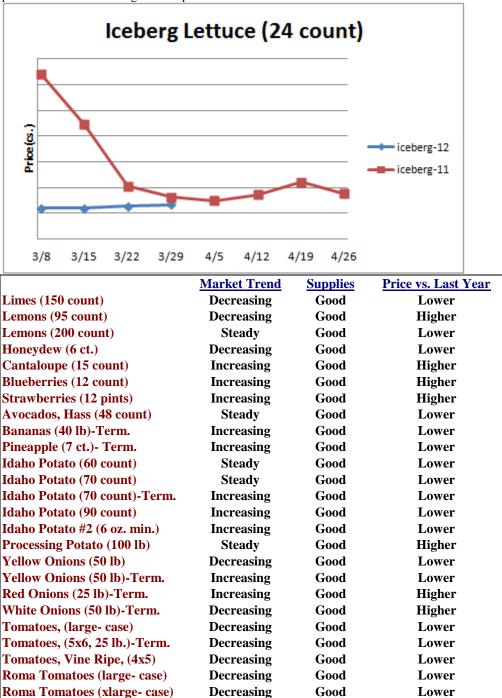
## **Processed Fruits and Vegetables Report**

Processed Fruits and Vegetables- February 29th frozen cut corn (3%), cob corn (7%) and green pe	eas (18%)
inventories were all less than '11. The processed vegetable prices are firm.	

<b>Canned 6/10</b>	Market Trend	<b>Supplies</b>	Price vs. Last Year
Corn, Fancy Whole Kernel	Steady	Good	Higher
Green Beans, Fancy 4 sv	Steady	Good	Higher
Green Peas, Fancy 4 sv/blend	Steady	Good	Higher
Frozen			
Corn, Cob 96 count	Steady	Good	Higher
Corn, Kernel 12/2.5 lb.	Steady	Good	Higher
Green Beans, Cut 12/2 lb.	Steady	Good	Same
Green Peas, 12/2.5 lb.	Steady	Good	Same
Potatoes, FF Fancy, 6/5 lb.	Steady	Good	Higher

#### **Produce Report**

**Produce-** The chief lettuce harvest area has begun to transition to Huron CA. Lettuce shipments last week from this region were more than double versus the same week a year ago. If favorable weather persists in CA it may smooth the next lettuce crop transition to Salinas next month. Still, the downside price risk for lettuce from here may be nominal. The tomato markets continue to trade at relatively low levels. History points to lower tomato prices in Apr. Avocado prices in '11 rose 7% during the 2nd quarter.



Market Report provided by American Restaurant Associationwww.AmericanRestaurantAssociation.com- 888-423-4411

Green Peppers (large- case)	Decreasing	Good	Lower
Red Peppers (large- 15 lb. cs.)	Steady	Good	Lower
Iceberg Lettuce (24 count)	Increasing	Good	Lower
Iceberg Lettuce (24 cnt)-Term.	Increasing	Good	Lower

# **Produce Report (continued)**

Leaf Lettuce (24 count)	Increasing	Good	Lower
<b>Romaine Lettuce (24 count)</b>	Increasing	Good	Higher
Mesculin Mix (3 lb)-Term.	Increasing	Good	Lower
Broccoli (14 cnt.)	Decreasing	Good	Lower
Squash (case)	Decreasing	Good	Higher
Zucchini (case)	Decreasing	Good	Higher
Green Beans (bushel)	Increasing	Good	Higher
Spinach, Flat 24's	Increasing	Good	Higher
Mushrooms (large), Term.	Steady	Good	Higher
Cucumbers, Bushel	Increasing	Good	Lower
Pickles (200-300 ct.)-Term.	Decreasing	Good	Lower
Asparagus (small)	Increasing	Good	Higher
Freight (CA to City Avg.)	Increasing	Good	Higher