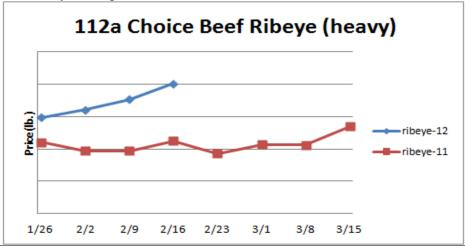
Beef, Veal and Lamb Report

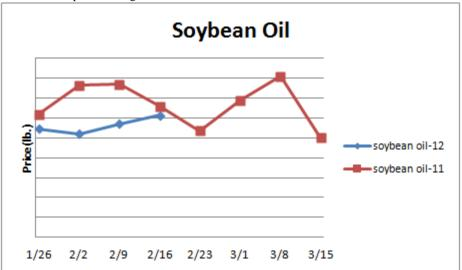
Beef, Veal & Lamb- Beef output last week rose 1.9% but was 5.3% less than last year. Many of the beef markets are moving higher due to lower production rates in recent weeks. US beef exports in Dec were up 5.1% compared to last year. In '11, the US became a net annual beef exporter for the first time in recent history. The US should be a net exporter this year as well. This should help support the US beef markets going forward especially in combination with tight cattle supplies. Dec US beef imports were 8.8% more than '10. The current 90% beef trimming price is 32% above the 5 year average for the date.



	Market Trend	<u>Supplies</u>	Price vs. Last Year
Live Cattle (Steer)	Decreasing	Good	Higher
Ground Beef 81/19	Decreasing	Good	Lower
Ground Chuck	Decreasing	Good	Lower
109 Export Rib (choice)	Increasing	Good	Higher
109 Export Rib (prime)	Increasing	Good	Higher
112a Ribeye (choice)	Increasing	Good	Higher
112a Ribeye (prime)	Increasing	Good	Higher
116 Chuck (choice)	Decreasing	Good	Lower
120 Brisket (choice)	Increasing	Good	Higher
121c Outside Skirt (ch/sel.)	Increasing	Good	Higher
167a Knckle, Trimmed (choice)	Increasing	Good	Higher
168 Inside Round (choice)	Increasing	Good	Higher
174 Short Loin (choice 0x1)	Increasing	Good	Higher
174 Short Loin (prime 2x3)	Increasing	Good	Higher
180 1x1 Strip (choice)	Increasing	Good	Higher
180 1x1 Strip (prime)	Increasing	Good	Higher
180 0x1 Strip (choice)	Increasing	Good	Higher
184 Top Butt, boneless (choice)	Increasing	Good	Higher
184 Top Butt, boneless (prime)	Decreasing	Good	Higher
185a Sirloin Flap (choice)	Increasing	Good	Higher
185c Loin, Tri-Tip (choice)	Increasing	Good	Higher
189a Tender (select, 5 lb & up)	Increasing	Good	Higher
189a Tender (choice, 5 lb &up)	Increasing	Good	Higher
189a Tender (prime, heavy)	Increasing	Good	Higher
193 Flank Steak (choice)	Increasing	Good	Higher
50% Trimmings	Increasing	Good	Higher
65% Trimmings	Increasing	Good	Higher
75% Trimmings	Increasing	Good	Higher
85% Trimmings	Increasing	Good	Higher
90% Trimmings	Increasing	Good	Higher
90% Imported Beef (frozen)	Increasing	Good	Higher
Veal Rack (Hotel 7 rib)	Steady	Good	Higher
Veal Top Round (cap off)	Steady	Good	Higher

Oil and Grains Report

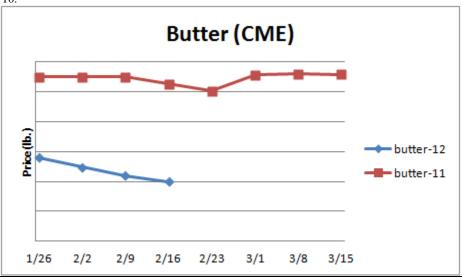
Oil & Grains- US corn planted acreage this year could be the largest in 68 years. This is anticipated to lead to lower US corn prices during the latter half of '12.



	Market Trend	Supplies	Price vs. Last Year
Soybeans	Increasing	Good	Lower
Crude Soybean Oil	Increasing	Good	Lower
Soymeal	Increasing	Good	Lower
Corn	Decreasing	Good	Lower
Crude Corn Oil	Increasing	Good	Lower
Distillers Grain, Dry	Increasing	Good	Higher
Crude Palm Oil	Increasing	Good	Lower
Hard Red Winter Wheat	Decreasing	Good	Lower
Dark Northern Spring Wheat	Decreasing	Good	Lower
High Fructose Corn Syrup	Decreasing	Good	Lower
Durum Wheat	Increasing	Good	Lower

Dairy Report

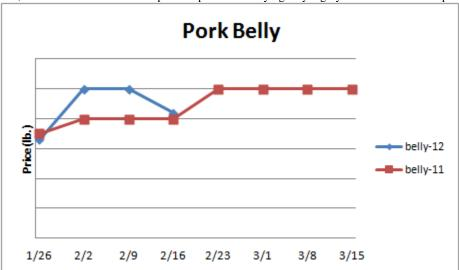
Dairy- US butter exports in Dec were down 30% versus '10. The CME spot butter market has weakened during the past week and is hovering above its recently established 2 year low. Although butter export demand has been soft, global butter prices are at a healthy premium to US butter. This should encourage US butter exports, and in time provide support to the US butter market. The CME spot cheese markets as of late have been soft but a bottom may likely be forming. The cheese markets may firm in the coming weeks. US cheese exports in Dec were up 2.3% versus '10.



	Market Trend	Supplies	Price vs. Last Year
Cheese Barrels- CME	Increasing	Good	Lower
Cheese 40 lb Blocks- CME	Increasing	Good	Lower
American Cheese	Decreasing	Good	Lower
Cheddar Cheese	Decreasing	Good	Higher
Mozzarella Cheese	Decreasing	Good	Lower
Provolone Cheese	Decreasing	Good	Lower
Parmesan Cheese	Decreasing	Good	Lower
Butter- One lb Solids	Decreasing	Good	Lower
Nonfat Dry Milk	Increasing	Good	Lower
Whey, Dry	Decreasing	Good	Higher
Class I Milk Base	Steady	Good	Higher
Class II Cream (Heavy Cream)	Decreasing	Good	Lower
Class III Milk- CME	Increasing	Good	Lower
Class IV Milk- CME	Decreasing	Good	Lower

Pork Report

Pork-Pork production last week fell .6% and was .8% lower than '11. Pork packer margins have been poor and have discouraged pork output. This is bringing support to the pork markets. US pork exports in Dec were up 30% compared to last year and were a record high for that month. Export volumes to China rose significantly last year. In fact, China consumed 2% of US pork output. China buying may highly influence the future price direction of US pork.



	Market Trend	Supplies	Price vs. Last Year
Live Hogs	Decreasing	Good	Higher
Belly (bacon)	Decreasing	Good	Higher
Spare Rib (4.25 & down)	Decreasing	Good	Higher
Ham (23-27 lb)	Increasing	Good	Higher
Loin (bone-in)	Increasing	Good	Higher
Baby Back Rib (1.75 & up)	Increasing	Good	Higher
Tenderloin (1.25 lb)	Decreasing	Good	Higher
Boston Butt, untrimmed 4-8 lb.	Increasing	Good	Lower
Picnic, untrimmed	Increasing	Good	Lower
SS Picnic, smoker trim boxed	Decreasing	Good	Lower
42% Trimmings	Increasing	Good	Lower
72% Trimmings	Increasing	Good	Lower

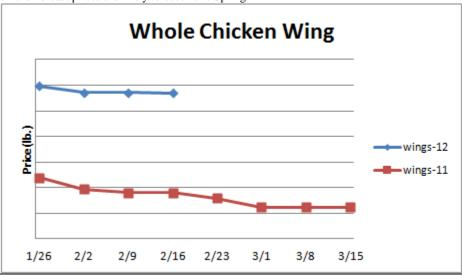
Canned Tomato Report

Tomato Products, Canned- The canned tomato markets remain relatively steady to firm. Supplies are adequate but higher prices could take hold this summer.

	Market Trend	Supplies	Price vs. Last Year
Whole Peeled Standard	Steady	Good	Higher
Diced, Fancy	Steady	Good	Higher
Ketchup, 33%	Steady	Good	Higher
Tomato Paste- Ind.	Steady	Good	Higher

Poultry Report

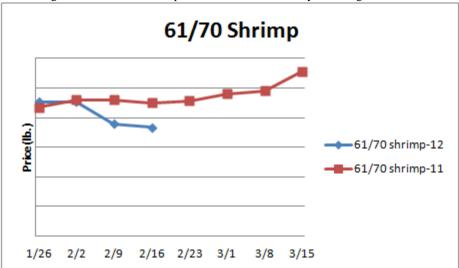
Poultry- Chicken exports in '11 were up 16.7% compared to '10 and were a new yearly record. This was primarily due to a sharp increase in trade with Mexico (25%), S. Korea (54%), Vietnam (35%) and China (22%). Yet, chicken export sales to Russia were down (21%) versus the previous year. Fairly strong US chicken exports could persist this year which may lead to higher dark meat chicken markets. The ARA chicken wing index has fallen 4.3% from its record high set earlier this month. Lower wing prices usually occur in the coming months but any pending price declines may be tempered this year. The ARA chicken breast index has declined roughly 4% in '12. Still, higher chicken breast prices are likely to occur this Spring.



	Market Trend	Supplies	Price vs. Last Year
Whole Chicken (2.5-3 lb-GA)	Increasing	Good	Higher
Whole Chicken (LA)	Steady	Good	Higher
Chicken Wings, Whole	Decreasing	Good	Higher
Chicken Wings, Jumbo Cut	Decreasing	Good	Higher
Chicken Breast, Bone-In	Increasing	Good	Higher
Chicken Breast, Bnless Sknless	Decreasing	Good	Higher
Chicken Tender (random)	Steady	Good	Higher
Chicken Tender (sized)	Steady	Good	Lower
Chicken Legs (whole)	Increasing	Good	Higher
Chicken Leg Quarters	Steady	Good	Higher
Chicken Thighs, bone in	Increasing	Good	Higher
Chicken Thighs, boneless	Decreasing	Good	Higher
Large Eggs	Steady	Good	Lower
Medium Eggs	Steady	Good	Lower
Whole Eggs- Liq	Decreasing	Good	Higher
Egg Whites- Liq	Decreasing	Good	Lower
Egg Yolks- Liq	Increasing	Good	Higher
Whole Turkey (8-16 lb)	Increasing	Good	Higher
Turkey Breast- Bnls/Sknls	Decreasing	Good	Lower

Seafood Report

Seafood- In Dec, US total shrimp imports were up 1.6% but shell-on shrimp imports were down .4% versus '10. Shrimp prices are currently lower than last year but remain reasonably high which should encourage US shrimp imports in the coming months. This could keep shrimp prices below '11 levels. US salmon fillet/steak imports in Dec were 24% greater than '10. Salmon prices are 14% below the 5 year average for the date.



	Market Trend	Supplies	Price vs. Last Year
Salmon, Whole (10-12 lb)	Steady	Good	Lower
Catfish, Filets	Steady	Good	Higher
Trout, Drn. (8-14 oz)	Steady	Good	Higher
Shrimp (16-20 count)	Increasing	Good	Lower
Shrimp (61-70 count)	Decreasing	Good	Lower
Shrimp, Tiger (26-30 count)	Decreasing	Good	Higher
Snow Crab Legs (5-8 oz)	Steady	Good	Lower
Snow Crab Legs (8 oz up)	Steady	Good	Lower
Cod Tails, 3-7 oz. Frz.	Increasing	Good	Higher
Cod Loins, 3-12 oz. Frz.	Steady	Good	Lower
Salmon Portions, 4-8 oz. Frz.	Steady	Good	Lower

Bean, Rice, Coffee and Sugar Report

	Market Trend	Supplies	Price vs. Last Year
Pinto Beans	Increasing	Good	Higher
Black Beans	Steady	Good	Higher
Rice, Long Grain	Decreasing	Good	Lower
Coffee Beans	Decreasing	Good	Lower
Sugar	Steady	Good	Lower
Honey	Increasing	Good	Higher

Paper Product Report

Wood Pulp (paper)	Market Trend	Supplies	Price vs. Last Year
NBSK- Paper napkin	Decreasing	Good	Lower
42 lb. Linerboard-corrugated box Plastic Resins (plastic, foam)	Decreasing	Good	Lower
PS-CHH-utensils, cups, to-go cont.	Steady	Good	Higher
PP-HIGP-heavy grade utensils	Steady	Good	Lower
PE-LLD-can liners, film, bags	Steady	Good	Higher

Retail Price Change from Prior Month

	Dec-11	Nov-11	Oct-11
Beef and Veal	Increasing	Increasing	Increasing
Dairy	Decreasing	Decreasing	Increasing
Pork	Decreasing	Decreasing	Decreasing
Chicken	Increasing	Decreasing	Increasing
Fresh Fish and Seafood	Increasing	Increasing	Decreasing
Fresh Fruits and Vegetables	Increasing	Decreasing	Decreasing

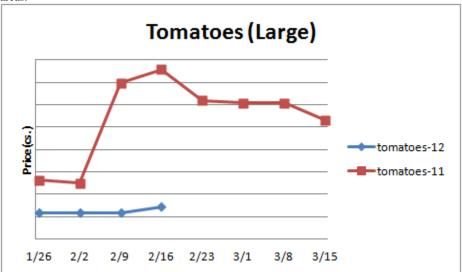
Processed Fruits and Vegetables Report

Processed Fruits and Vegetables- Potato supplies are adequate. 2012 raw product contract prices for processors are being negotiated. The French fry markets are firm.

Canned 6/10	Market Trend	Supplies	Price vs. Last Year
Corn, Fancy Whole Kernel	Steady	Good	Higher
Green Beans, Fancy 4 sv	Steady	Good	Higher
Green Peas, Fancy 4 sv/blend	Steady	Good	Higher
<u>Frozen</u>			
Corn, Cob 96 count	Steady	Good	Higher
Corn, Kernel 12/2.5 lb.	Steady	Good	Same
Green Beans, Cut 12/2 lb.	Steady	Good	Same
Green Peas, 12/2.5 lb.	Steady	Good	Same
Potatoes, FF Fancy, 6/5 lb.	Steady	Good	Higher

Produce Report

Produce- Last week tomato shipments in the US were up 9% and tomato prices moved modestly higher as well. The Mexican tomato harvest is in good shape due to excellent growing weather conditions and supplies are projected to remain healthy from this region. Yet, tomato supplies from Florida have decreased in the recent week due to some tomato growers reducing their harvest. It's unlikely that the existing deflated tomato prices can persist much longer. The lettuce markets are likely to firm this week due in part to challenging weather conditions in the major growing areas.



	Market Trend	Supplies	Price vs. Last Year
Limes (150 count)	Steady	Good	Lower
Lemons (95 count)	Steady	Good	Higher
Lemons (200 count)	Steady	Good	Higher
Honeydew (6 ct.)	Increasing	Good	Higher
Cantaloupe (15 count)	Increasing	Good	Higher
Blueberries (12 count)	Increasing	Good	Higher
Strawberries (12 pints)	Steady	Good	Lower
Avocados, Hass (48 count)	Decreasing	Good	Lower
Bananas (40 lb)-Term.	Increasing	Good	Lower
Pineapple (7 ct.)- Term.	Decreasing	Good	Higher
Idaho Potato (60 count)	Steady	Good	Lower
Idaho Potato (70 count)	Decreasing	Good	Lower
Idaho Potato (70 count)-Term.	Decreasing	Good	Lower
Idaho Potato (90 count)	Steady	Good	Lower
Idaho Potato #2 (6 oz. min.)	Decreasing	Good	Higher
Processing Potato (100 lb)	Steady	Good	Higher
Yellow Onions (50 lb)	Increasing	Good	Lower
Yellow Onions (50 lb)-Term.	Increasing	Good	Lower
Red Onions (25 lb)-Term.	Decreasing	Good	Lower
White Onions (50 lb)-Term.	Decreasing	Good	Higher
Tomatoes, (large- case)	Increasing	Good	Lower
Tomatoes, (5x6, 25 lb.)-Term.	Increasing	Good	Lower
Tomatoes, Vine Ripe, (4x5)	Decreasing	Good	Lower
Roma Tomatoes (large- case)	Increasing	Good	Lower
Roma Tomatoes (xlarge- case)	Increasing	Good	Lower
Green Peppers (large- case)	Increasing	Good	Lower
Red Peppers (large- 15 lb. cs.)	Decreasing	Good	Lower

Iceberg Lettuce (24 count)	Increasing	Good	Lower	
Iceberg Lettuce (24 cnt)-Term.	Decreasing	Good	Lower	

Produce Report (continued)

Leaf Lettuce (24 count)	Decreasing	Good	Lower	
Romaine Lettuce (24 count)	Decreasing	Good	Lower	
Mesculin Mix (3 lb)-Term.	Decreasing	Good	Lower	
Broccoli (14 cnt.)	Increasing	Good	Lower	
Squash (case)	Increasing	Good	Lower	
Zucchini (case)	Increasing	Good	Lower	
Green Beans (bushel)	Decreasing	Good	Higher	
Spinach, Flat 24's	Decreasing	Good	Lower	
Mushrooms (large), Term.	Increasing	Good	Higher	
Cucumbers, Bushel	Increasing	Good	Lower	
Pickles (200-300 ct.)-Term.	Increasing	Good	Lower	
Asparagus (small)	Increasing	Good	Lower	
Freight (CA to City Avg.)	Decreasing	Good	Higher	