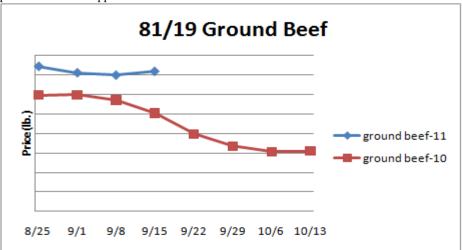
Beef, Veal and Lamb Report

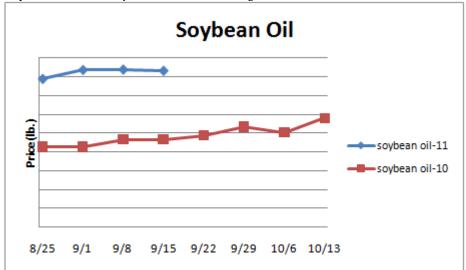
Beef, Veal & Lamb- Beef output last week was 1.9% smaller than the same week a year ago. In July beef imports were down 17.4% versus 2010 and were the smallest since April '11. Beef imports from Australia were down 36% in July but were the 2nd best of any month since October '10. Beef exports increased 34.2% in July compared to last year plus were a record high. If beef imports remain lackluster and beef exports remain strong as expected then lean beef trimming and beef end cut prices could remain supported. The Southwest drought is still a problem for cattle production. Beef supplies for '12 could be limited.



	Market Trend	Supplies	Price vs. Last Year
Live Cattle (Steer)	Increasing	Good	Higher
Ground Beef 81/19	Increasing	Good	Higher
Ground Chuck	Increasing	Good	Higher
109 Export Rib (choice)	Increasing	Good	Higher
109 Export Rib (prime)	Increasing	Good	Higher
112a Ribeye (choice)	Increasing	Good	Higher
112a Ribeye (prime)	Increasing	Good	Higher
116 Chuck (choice)	Increasing	Good	Higher
120 Brisket (choice)	Increasing	Good	Higher
121c Outside Skirt (ch/sel.)	Decreasing	Good	Lower
167a Knckle, Trimmed (choice)	Increasing	Good	Higher
168 Inside Round (choice)	Increasing	Good	Higher
174 Short Loin (choice 0x1)	Decreasing	Good	Lower
174 Short Loin (prime 2x3)	Increasing	Good	Higher
180 1x1 Strip (choice)	Decreasing	Good	Lower
180 1x1 Strip (prime)	Increasing	Good	Higher
180 0x1 Strip (choice)	Decreasing	Good	Lower
184 Top Butt, boneless (choice)	Same	Good	Higher
184 Top Butt, boneless (prime)	Decreasing	Good	Higher
185a Sirloin Flap (choice)	Decreasing	Good	Higher
185c Loin, Tri-Tip (choice)	Decreasing	Good	Higher
189a Tender (select, 5 lb & up)	Increasing	Good	Higher
189a Tender (choice, 5 lb &up)	Increasing	Good	Higher
189a Tender (prime, heavy)	Increasing	Good	Higher
193 Flank Steak (choice)	Increasing	Good	Higher
50% Trimmings	Increasing	Good	Higher
65% Trimmings	Decreasing	Good	Higher
75% Trimmings	Decreasing	Good	Higher
85% Trimmings	Steady	Good	Higher
90% Trimmings	Increasing	Good	Higher
90% Imported Beef (frozen)	Increasing	Good	Higher
Veal Rack (Hotel 7 rib)	Steady	Good	Higher
Veal Top Round (cap off)	Increasing	Good	Higher

Oil and Grains Report

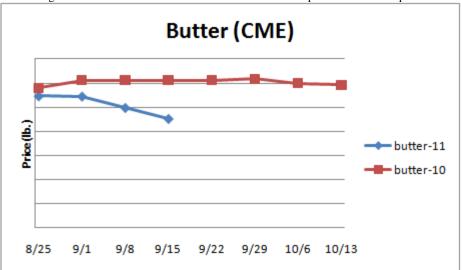
Oil & Grains- The USDA lowered corn stock estimates for 2011/12. In fact, corn supplies may be the tightest in 24 years. Elevated corn prices however are slowing demand.



	Market Trend	Supplies	Price vs. Last Year
Soybeans	Decreasing	Good	Higher
Crude Soybean Oil	Decreasing	Good	Higher
Soymeal	Decreasing	Good	Higher
Corn	Decreasing	Good	Higher
Crude Corn Oil	Decreasing	Good	Higher
Distillers Grain, Dry	Increasing	Good	Higher
Crude Palm Oil	Decreasing	Good	Higher
Hard Red Winter Wheat	Decreasing	Good	Higher
Dark Northern Spring Wheat	Decreasing	Good	Higher
High Fructose Corn Syrup	Decreasing	Good	Higher
Durum Wheat	Decreasing	Good	Higher

Dairy Report

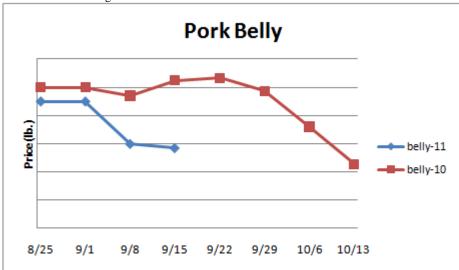
Dairy- Cheese exports in July were up just 3.7% versus a year ago and were the smallest for any month since November. In July, the international cheese market was discounted to the US cheese market curbing cheese exports. Cheese exports may continue to struggle. Further cheese market weakness may be pending. July butter exports were 36% lower than a year ago and the smallest for any month since January. Improving US and world butter supplies are influencing the butter market downward. Further butter market price softness is expected.



	Market Trend	Supplies	Price vs. Last Year
Cheese Barrels- CME	Decreasing	Good	Higher
Cheese 40 lb Blocks- CME	Decreasing	Good	Higher
American Cheese	Increasing	Good	Higher
Cheddar Cheese	Steady	Good	Higher
Mozzarella Cheese	Steady	Good	Higher
Provolone Cheese	Steady	Good	Higher
Parmesan Cheese	Steady	Good	Lower
Butter- One lb Solids	Decreasing	Good	Lower
Nonfat Dry Milk	Increasing	Good	Lower
Whey, Dry	Decreasing	Good	Higher
Class I Milk Base	Steady	Good	Higher
Class II Cream (Heavy Cream)	Decreasing	Good	Lower
Class III Milk- CME	Decreasing	Good	Higher
Class IV Milk- CME	Increasing	Good	Higher

Pork Report

Pork- Pork output last week was 2.7% larger than the same week in 2010. In July, total pork exports increased 18% compared to last year while ham exports were up 23%. The weak US dollar along with strong demand for pork from Canada and Japan were the catalysts driving pork prices higher in July. We anticipate domestic demand for pork to be challenged over the next several weeks but international demand is expected to be solid. Pork belly prices could stabilize in the coming weeks.



	Market Trend	Supplies	Price vs. Last Year
Live Hogs	Increasing	Good	Higher
Belly (bacon)	Decreasing	Good	Lower
Spare Rib (4.25 & down)	Increasing	Good	Higher
Ham (23-27 lb)	Increasing	Good	Higher
Loin (bone-in)	Decreasing	Good	Higher
Baby Back Rib (1.75 & up)	Decreasing	Good	Higher
Tenderloin (1.25 lb)	Decreasing	Good	Higher
Boston Butt, untrimmed 4-8 lb.	Increasing	Good	Higher
Picnic, untrimmed	Increasing	Good	Higher
SS Picnic, smoker trim boxed	Increasing	Good	Higher
42% Trimmings	Decreasing	Good	Higher
72% Trimmings	Decreasing	Good	Higher

Canned Tomato Report

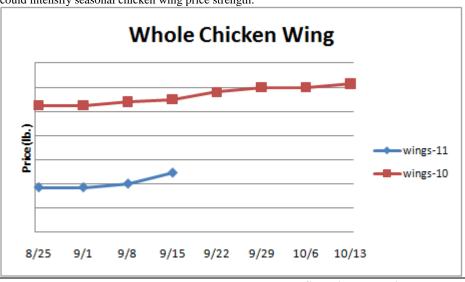
Tomato Products, Canned- The California tomato harvest remains behind while projected to reach 8.4 million

tons by Sep 16. Tomato markets are firm.

	Market Trend	Supplies	Price vs. Last Year
Whole Peeled Standard	Steady	Good	Lower
Diced, Fancy	Steady	Good	Lower
Ketchup, 33%	Steady	Good	Lower
Tomato Paste- Ind.	Steady	Good	Higher

Poultry Report

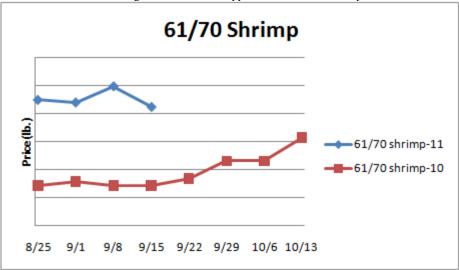
Poultry- Although chicken leg quarter prices have been inflated global demand has remained strong. Chicken exports in July were up 29% versus a year ago and were the second highest for any month on record. In fact, not including trade with Russia, chicken exports in July were the largest on record. Chicken leg quarter prices usually decline in the coming weeks but any price softness this year may be tempered by solid exports. Broiler-type egg sets in recent weeks have been 7% lower than 2010 as aggressive chicken production cutbacks continue to materialize. This could also limit any downside in the chicken leg quarter and breast markets as well. Still, the output slowdown could intensify seasonal chicken wing price strength.



	Market Trend	Supplies	Price vs. Last Year
Whole Chicken (2.5-3 lb-GA)	Steady	Good	Higher
Whole Chicken (LA)	Steady	Good	Higher
Chicken Wings, Whole	Increasing	Good	Lower
Chicken Wings, Jumbo Cut	Decreasing	Good	Lower
Chicken Breast, Bone-In	Increasing	Good	Lower
Chicken Breast, Bnless Sknless	Increasing	Good	Lower
Chicken Tender (random)	Steady	Good	Lower
Chicken Tender (sized)	Steady	Good	Lower
Chicken Legs (whole)	Decreasing	Good	Higher
Chicken Leg Quarters	Steady	Good	Higher
Chicken Thighs, bone in	Increasing	Good	Higher
Chicken Thighs, boneless	Increasing	Good	Higher
Large Eggs	Decreasing	Good	Same
Medium Eggs	Decreasing	Good	Higher
Whole Eggs- Liq	Decreasing	Good	Higher
Egg Whites- Liq	Increasing	Good	Higher
Egg Yolks- Liq	Increasing	Good	Higher
Whole Turkey (8-16 lb)	Increasing	Good	Higher
Turkey Breast- Bnls/Sknls	Increasing	Good	Higher

Seafood Report

Seafood- In July, total US shrimp imports were up 3.4% versus 2010 but shell-on shrimp imports were down 14%. Shrimp imports may improve if the US dollar continues to strengthen against the Euro currency which could translate to more appealing shrimp prices. Salmon fillet imports increased 3.8% in July due in part to improved production. If the dollar continues to strengthen it would be supportive of US salmon imports.



	Market Trend	Supplies	Price vs. Last Year
Salmon, Whole (10-12 lb)	Steady	Good	Lower
Catfish, Filets	Steady	Good	Higher
Trout, Drn. (8-14 oz)	Steady	Good	Higher
Shrimp (16-20 count)	Increasing	Good	Higher
Shrimp (61-70 count)	Decreasing	Good	Higher
Shrimp, Tiger (26-30 count)	Decreasing	Good	Higher
Snow Crab Legs (5-8 oz)	Steady	Good	Higher
Snow Crab Legs (8 oz up)	Decreasing	Good	Higher
Cod Tails, 3-7 oz. Frz.	Decreasing	Good	Higher
Cod Loins, 3-12 oz. Frz.	Increasing	Good	Lower
Salmon Portions, 4-8 oz. Frz.	Increasing	Good	Higher

Bean, Rice, Coffee and Sugar Report

	Market Trend	Supplies	Price vs. Last Year
Pinto Beans	Increasing	Good	Higher
Black Beans	Increasing	Good	Higher
Rice, Long Grain	Increasing	Good	Higher
Coffee Beans	Decreasing	Good	Higher
Sugar	Increasing	Good	Higher
Honey	Steady	Good	Higher

Paper Product Report

Wood Pulp (paper)	Market Trend	Supplies	Price vs. Last Year
NBSK- Paper napkin	Increasing	Good	Lower
42 lb. Linerboard-corrugated box	Decreasing	Good	Higher
Plastic Resins (plastic, foam)			
PS-CHH-utensils, cups, to-go cont.	Steady	Good	Higher
PP-HIGP-heavy grade utensils	Steady	Good	Higher
PE-LLD-can liners, film, bags	Steady	Good	Higher

Retail Price Change from Prior Month

	Jul-11	Jun-11	May-11
Beef and Veal	Increasing	Decreasing	Increasing
Dairy	Increasing	Increasing	Increasing
Pork	Increasing	Increasing	Increasing
Chicken	Increasing	Increasing	Increasing
Fresh Fish and Seafood	Increasing	Decreasing	Increasing
Fresh Fruits and Vegetables	Decreasing	Decreasing	Decreasing

Processed Fruits and Vegetables Report

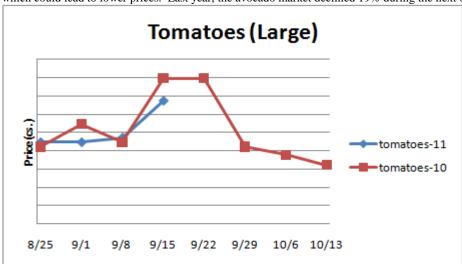
Processed Fruits and Vegetables- The processed vegetable markets are firm. A smaller harvest this year is

anticipated to lead to higher processed vegetable prices.

Canned 6/10	Market Trend	Supplies	Price vs. Last Year
Corn, Fancy Whole Kernel	Steady	Good	Higher
Green Beans, Fancy 4 sv	Steady	Good	Higher
Green Peas, Fancy 4 sv/blend	Steady	Good	Higher
<u>Frozen</u>			
Corn, Cob 96 count	Steady	Good	Higher
Corn, Kernel 12/2.5 lb.	Steady	Good	Lower
Green Beans, Cut 12/2 lb.	Steady	Good	Lower
Green Peas, 12/2.5 lb.	Steady	Good	Higher
Potatoes, FF Fancy, 6/5 lb.	Steady	Good	Higher

Produce Report

Produce- Tomato supplies were reported tight for the east coast last week. Hurricane Irene and Tropical Storm Lee negatively impacted late season tomato crops in the South and Mid Atlantic. Tomato prices have moved higher in response. California tomatoes are helping supplement any supply short fall. The potato harvest continues to improve. Potato prices are expected to seasonally fall in the coming weeks. The chief avocado output area is shifting to Mexico which could lead to lower prices. Last year, the avocado market declined 19% during the next 6 weeks.



	Market Trend	Supplies	Price vs. Last Year
Limes (150 count)	Increasing	Good	Higher
Lemons (95 count)	Decreasing	Good	Higher
Lemons (200 count)	Decreasing	Good	Lower
Honeydew (6 ct.)	Decreasing	Good	Higher
Cantaloupe (15 count)	Increasing	Good	Higher
Blueberries (12 count)	Increasing	Good	Lower
Strawberries (12 pints)	Increasing	Good	Higher
Avocados, Hass (48 count)	Decreasing	Good	Higher
Bananas (40 lb)-Term.	Decreasing	Good	Lower
Pineapple (7 ct.)- Term.	Decreasing	Good	Lower
Idaho Potato (60 count)	Decreasing	Good	Higher
Idaho Potato (70 count)	Decreasing	Good	Higher
Idaho Potato (70 count)-Term.	Decreasing	Good	Higher
Idaho Potato (90 count)	Decreasing	Good	Higher
Idaho Potato #2 (6 oz. min.)	Decreasing	Good	Higher
Processing Potato (100 lb)	Steady	Good	Higher
Yellow Onions (50 lb)	Decreasing	Good	Higher
Yellow Onions (50 lb)-Term.	Increasing	Good	Lower
Red Onions (25 lb)-Term.	Increasing	Good	Lower
White Onions (50 lb)-Term.	Decreasing	Good	Higher
Tomatoes, (large- case)	Increasing	Good	Lower
Tomatoes, (5x6, 25 lb.)-Term.	Decreasing	Good	Lower
Tomatoes, Vine Ripe, (4x5)	Increasing	Good	Lower
Roma Tomatoes (large- case)	Increasing	Good	Lower
Roma Tomatoes (xlarge- case)	Increasing	Good	Lower
Green Peppers (large- case)	Increasing	Good	Lower

Red Peppers (large- 15 lb. cs.)	Decreasing	Good	Lower	
Iceberg Lettuce (24 count)	Decreasing	Good	Lower	
Iceberg Lettuce (24 cnt)-Term.	Decreasing	Good	Lower	

Produce Report (continued)

Leaf Lettuce (24 count)	Increasing	Good	Lower
Romaine Lettuce (24 count)	Increasing	Good	Higher
Mesculin Mix (3 lb)-Term.	Steady	Good	Higher
Broccoli (14 cnt.)	Decreasing	Good	Lower
Squash (case)	Increasing	Good	Higher
Zucchini (case)	Increasing	Good	Higher
Green Beans (bushel)	Increasing	Good	Higher
Spinach, Flat 24's	Decreasing	Good	Lower
Mushrooms (large), Term.	Increasing	Good	Lower
Cucumbers, Bushel	Decreasing	Good	Higher
Pickles (200-300 ct.)-Term.	Increasing	Good	Higher
Asparagus (small)	Decreasing	Good	Lower
Freight (CA to City Avg.)	Decreasing	Good	Higher